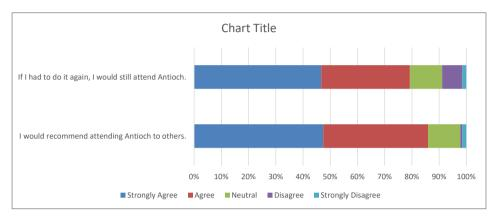
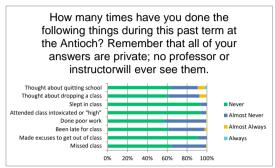
AUNE Sexual Misconduct Climate Survey Tell us about your academic satisfaction

	Strongly Agre Agree	Neutral	Disagree	S	strongly Disa	Total
I would recommend attending Antioch to others.	64	52	16	1	2	135
If I had to do it again, I would still attend Antioch.	63	44	16	10	2	135

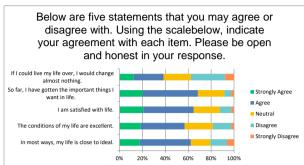


AUNE Sexual Misconduct Climate Survey
How many times have you done the following things during this past term at the Antioch? Remember that all of your answers are private; no professor or instructorwill ever see them.

	Never		Almost Nev	/er	Almost Alwa	ys	Always		Total
Missed class	64.12%	84	35.11%	46	0.76%	1	0.00%	0	131
Made excuses to get out of class	90.84%	119	9.16%	12	0.00%	0	0.00%	0	131
Been late for class	61.07%	80	36.64%	48	2.29%	3	0.00%	0	131
Done poor work	57.25%	75	41.98%	55	0.76%	1	0.00%	0	131
Attended class intoxicated or "high"	93.89%	123	5.34%	7	0.76%	1	0.00%	0	131
Slept in class	93.13%	122	6.87%	9	0.00%	0	0.00%	0	131
Thought about dropping a class	61.07%	80	31.30%	41	6.87%	9	0.76%	1	131
Thought about quitting school	63.85%	83	26.92%	35	6.92%	9	2.31%	3	130
							Ansv	vered	131
							Skip	ped	6

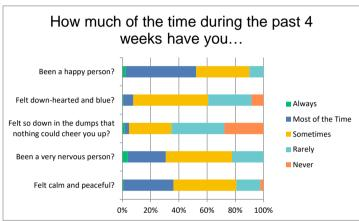


Below are five statements that you may agree or disagree w	rith. Using the sca	lebelow	, indicate your a	agreemei	nt with each ite	m. Please	e be open and h	onest in	your response.		
	Strongly Agree		Agree		Neutral		Disagree		Strongly Disagree		Total
In most ways, my life is close to ideal.	17.69%	23	44.62%	58	16.92%	22	14.62%	19	6.15%	8	130
The conditions of my life are excellent.	18.46%	24	38.46%	50	24.62%	32	16.15%	21	2.31%	3	130
I am satisfied with life.	20.77%	27	43.85%	57	23.08%	30	10.00%	13	2.31%	3	130
So far, I have gotten the important things I want in life.	20.00%	26	48.46%	63	23.08%	30	6.15%	8	2.31%	3	130
If I could live my life over, I would change almost nothing.	12.31%	16	26.15%	34	23.85%	31	30.00%	39	7.69%	10	130
									Answere	d	130
			_						Skipped		7



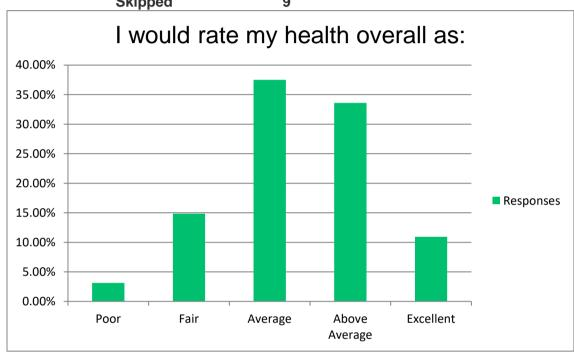
AUNE Sexual Misconduct Climate Survey
How much of the time during the past 4 weeks have you...

	Always		Most of the 7	Γime	Sometimes	S	Rarely		Never		Total
Felt calm and peaceful?	0.77%	1	35.38%	46	44.62%	58	16.92%	22	2.31%	3	130
Been a very nervous person?	3.85%	5	26.92%	35	46.92%	61	22.31%	29	0.00%	0	130
Felt so down in the dumps that nothing could cheer you up?	1.54%	2	3.08%	4	30.00%	39	37.69%	49	27.69%	36	130
Felt down-hearted and blue?	0.77%	1	6.92%	9	53.08%	69	30.77%	40	8.46%	11	130
Been a happy person?	2.31%	3	50.00%	65	37.69%	49	10.00%	13	0.00%	0	130
									Answered		130
									Skir	ned	7



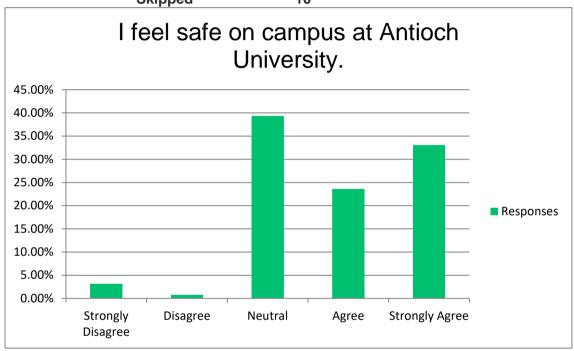
I would rate my health overall as:

Answer Choices	Responses	
Poor	3.13%	4
Fair	14.84%	19
Average	37.50%	48
Above Average	33.59%	43
Excellent	10.94%	14
	Answered	128
	Skipped	9

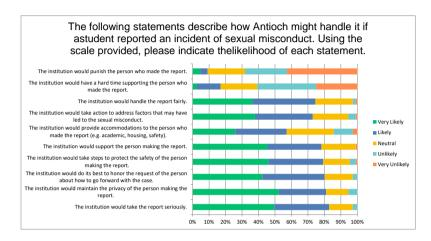


AUNE Sexual Misconduct Climate Survey I feel safe on campus at Antioch University.

Answer Choices	Responses	
Strongly Disagree	3.15%	4
Disagree	0.79%	1
Neutral	39.37%	50
Agree	23.62%	30
Strongly Agree	33.07%	42
	Answered	127
	Skipped	10

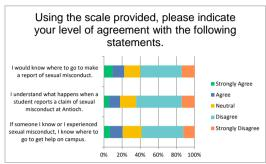


	Very Likely		Likely		Neutral		Unlikely		Very Unlike	ely	Total
The institution would take the report seriously.	49.55%	55	33.33%	37	14.41%	16	2.70%	3	0.00%	0	111
The institution would maintain the privacy of the person making the repo	52.25%	58	28.83%	32	13.51%	15	5.41%	6	0.00%	0	111
The institution would do its best to honor the request of the person about	42.34%	47	37.84%	42	17.12%	19	2.70%	3	0.00%	0	111
The institution would take steps to protect the safety of the person mak	45.95%	51	33.33%	37	16.22%	18	3.60%	4	0.90%	1	111
The institution would support the person making the report.	45.45%	50	32.73%	36	20.91%	23	0.00%	0	0.91%	1	110
The institution would provide accommodations to the person who made	25.89%	29	31.25%	35	28.57%	32	11.61%	13	2.68%	3	112
The institution would take action to address factors that may have led to	37.84%	42	35.14%	39	21.62%	24	4.50%	5	0.90%	1	111
The institution would handle the report fairly.	36.36%	40	38.18%	42	22.73%	25	1.82%	2	0.91%	1	110
The institution would have a hard time supporting the person who made	2.68%	3	14.29%	16	22.32%	25	35.71%	40	25.00%	28	112
The institution would punish the person who made the report.	4.55%	5	4.55%	5	22.73%	25	25.45%	28	42.73%	47	110
									Ans	wered	112
									Ski	pped	25



AUNE Sexual Misconduct Climate Survey
Using the scale provided, please indicate your level of agreement with the following statements.

	Strongly Agre	е	Agree		Neutrai		Disagree		Strongly Disa	.gree	Total	
If someone I know or I experienced sexual misconduct, I know where	6.60%	7	14.15%	15	20.75%	22	46.23%	49	12.26%	13	106	
I understand what happens when a student reports a claim of sexual r	5.61%	6	12.15%	13	17.76%	19	50.47%	54	14.02%	15	107	
I would know where to go to make a report of sexual misconduct.	9.35%	10	13.08%	14	17.76%	19	45.79%	49	14.02%	15	107	
									Ans	swered	107	
									Chi.	nnod	20	



AUNE Sexual Misconduct Climate Survey
What other resources would you use to help yourself or someone you know deal with an incident of sexual misconduct?
Answered 43
Skipped 94

Responses

1 social yal and an establish professor where to go with such issues.

1 social yal and an establish professor where to go with such issues.

1 social yal and an establish professor where to go with such issues.

1 social yal and an establish professor is person the person is living in a safe situation, have an understanding that the institution will look at it seriously even if it involves a faculty or staff member of the institution.

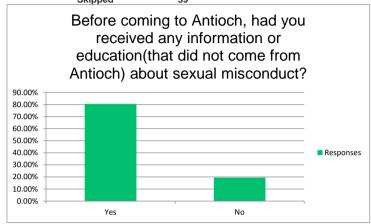
1 state laws and law enforcement

1 state disease staff and dependence on the same not relevant. It screenly elevant it is considered to the same intervention of the same not relevant. It screenly elevant it is considered and intervention of the same intervention of the same intervention of the same intervention of the same intervention.

1 started classes staff and dependence of same intervention of the same interv

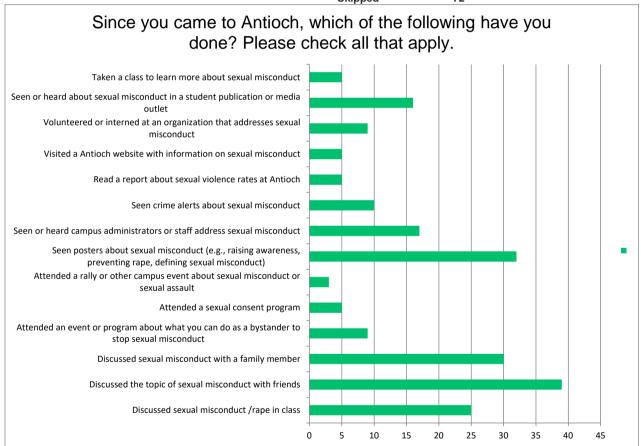
Before coming to Antioch, had you received any information or education(that did not come from Antioch) about sexual misconduct?

Answer Choices	Responses	
Yes	80.61%	79
No	19.39%	19
	Answered	98
	Skinned	30



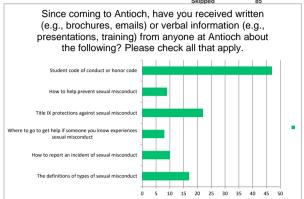
Since you came to Antioch, which of the following have you done? Please check all that apply.

Answer Choices	Response	20
Discussed sexual misconduct /rape in class	38.46%	25
·		
Discussed the topic of sexual misconduct with friends	60.00%	39
Discussed sexual misconduct with a family member	46.15%	30
Attended an event or program about what you can do as a bystander	13.85%	9
Attended a sexual consent program	7.69%	5
Attended a rally or other campus event about sexual misconduct or s	4.62%	3
Seen posters about sexual misconduct (e.g., raising awareness, prev	49.23%	32
Seen or heard campus administrators or staff address sexual miscon	26.15%	17
Seen crime alerts about sexual misconduct	15.38%	10
Read a report about sexual violence rates at Antioch	7.69%	5
Visited a Antioch website with information on sexual misconduct	7.69%	5
Volunteered or interned at an organization that addresses sexual mis	13.85%	9
Seen or heard about sexual misconduct in a student publication or m	24.62%	16
Taken a class to learn more about sexual misconduct	7.69%	5
	Answered	65
	Skipped	72



AUNE Sexual Misconduct Climate Survey
Since coming to Antioch, have you received written (e.g., brochures, emails) or verbal information (e.g., presentations, training) from anyone at Antioch about the following? Please check all that apply.

Answer Choices	Responses	
The definitions of types of sexual misconduct	32.69%	17
How to report an incident of sexual misconduct	19.23%	10
Where to go to get help if someone you know experiences sexual mi	15.38%	8
Title IX protections against sexual misconduct	42.31%	22
How to help prevent sexual misconduct	17.31%	9
Student code of conduct or honor code	90.38%	47
	Answered	52
	Skinned	96

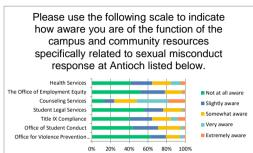


AUNE Sexual Misconduct Climate Survey

Please use the following scale to indicate how aware you are of the function of the campus and community resources specifically related to sexual misconduct response at Antioch listed below.

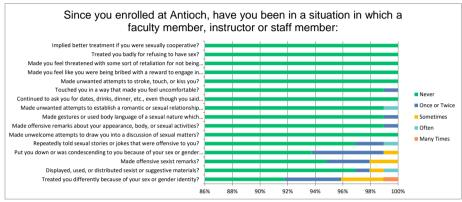
| Company | Com

	Not at all awa	are	Slightly awa	re	Somewhat av	ware	Very aware	9	Extremely av	/are	Total
Office for Violence Prevention and Victim Assistance	62.50%	60	16.67%	16	14.58%	14	4.17%	4	2.08%	2	96
Office of Student Conduct	43.75%	42	27.08%	26	23.96%	23	3.13%	3	2.08%	2	96
Title IX Compliance	40.63%	39	23.96%	23	19.79%	19	7.29%	7	8.33%	8	96
Student Legal Services	56.25%	54	19.79%	19	19.79%	19	2.08%	2	2.08%	2	96
Counseling Services	13.54%	13	10.42%	10	23.96%	23	33.33%	32	18.75%	18	96
The Office of Employment Equity	52.08%	50	26.04%	25	17.71%	17	1.04%	1	3.13%	3	96
Health Services	41.67%	40	22.92%	22	19.79%	19	10.42%	10	5.21%	5	96
									Answered		96
									Skip	ped	41



Since you enrolled at Antioch, have you been in a situation in which a faculty member, instructor or staff member:

onioc you chionca at Antioon, have you been in a situation	m winon a racant	y michiber	, mondon or	Juli IIICII	ibci.						
	Never		Once or Twi	ce	Sometimes	3	Often		Many Times	s	Total
Treated you differently because of your sex or gender identity?	91.75%	89	4.12%	4	3.09%	3	0.00%	0	1.03%	1	97
Displayed, used, or distributed sexist or suggestive materials?	96.91%	94	1.03%	1	1.03%	1	1.03%	1	0.00%	0	97
Made offensive sexist remarks?	94.85%	92	3.09%	3	2.06%	2	0.00%	0	0.00%	0	97
Put you down or was condescending to you because of your sex or ge	93.75%	90	5.21%	5	1.04%	1	0.00%	0	0.00%	0	96
Repeatedly told sexual stories or jokes that were offensive to you?	96.91%	94	2.06%	2	0.00%	0	1.03%	1	0.00%	0	97
Made unwelcome attempts to draw you into a discussion of sexual ma	100.00%	97	0.00%	0	0.00%	0	0.00%	0	0.00%	0	97
Made offensive remarks about your appearance, body, or sexual activ	98.97%	96	1.03%	1	0.00%	0	0.00%	0	0.00%	0	97
Made gestures or used body language of a sexual nature which emba	98.97%	96	1.03%	1	0.00%	0	0.00%	0	0.00%	0	97
Made unwanted attempts to establish a romantic or sexual relationshi	98.97%	96	0.00%	0	0.00%	0	1.03%	1	0.00%	0	97
Continued to ask you for dates, drinks, dinner, etc., even though you :	100.00%	97	0.00%	0	0.00%	0	0.00%	0	0.00%	0	97
Touched you in a way that made you feel uncomfortable?	98.97%	96	1.03%	1	0.00%	0	0.00%	0	0.00%	0	97
Made unwanted attempts to stroke, touch, or kiss you?	100.00%	97	0.00%	0	0.00%	0	0.00%	0	0.00%	0	97
Made you feel like you were being bribed with a reward to engage in §	100.00%	97	0.00%	0	0.00%	0	0.00%	0	0.00%	0	97
Made you feel threatened with some sort of retaliation for not being se	100.00%	97	0.00%	0	0.00%	0	0.00%	0	0.00%	0	97
Treated you badly for refusing to have sex?	100.00%	97	0.00%	0	0.00%	0	0.00%	0	0.00%	0	97
Implied better treatment if you were sexually cooperative?	100.00%	97	0.00%	0	0.00%	0	0.00%	0	0.00%	0	97
									Ansv	wered	97
									Skip	ped	40



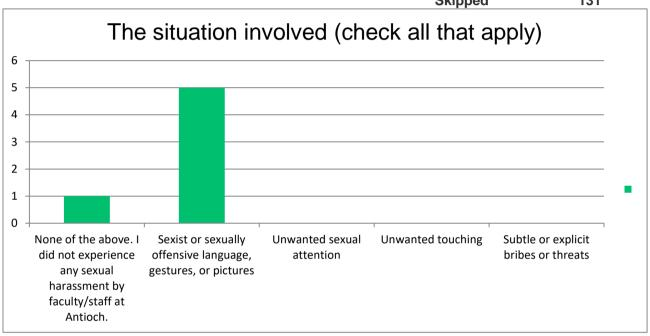
AUNE Sexual Misconduct Climate Survey Did you answer "never" to all the questions above?

	Answer Choices	Responses	
	No, I was sexually harassed by faculty/staff at least once while at Ant	7.14%	7
	Yes, I answered "never" to all questions on sexual harassment by fac	92.86%	91
Answered		Answered	98
Skinned		Skipped	39



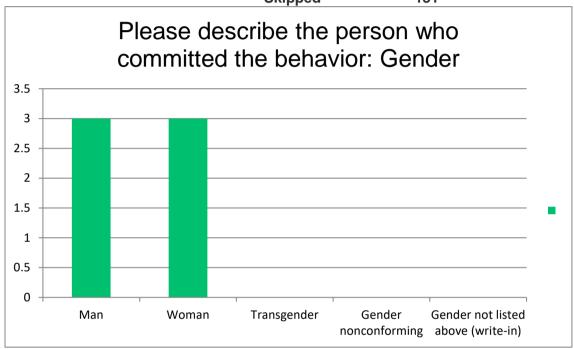
The situation involved (check all that apply)

Answer Choices	Responses	
None of the above. I did not experience any sexual harassment by fac	16.67%	1
Sexist or sexually offensive language, gestures, or pictures	83.33%	5
Unwanted sexual attention	0.00%	0
Unwanted touching	0.00%	0
Subtle or explicit bribes or threats	0.00%	0
	Answered	6
	Skipped	131



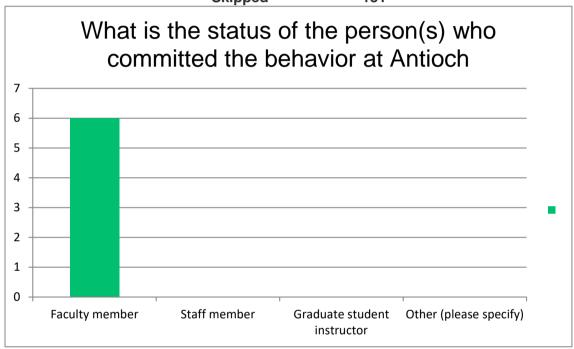
Please describe the person who committed the behavior: Gender

Answer Choices	Responses	;
Man	50.00%	3
Woman	50.00%	3
Transgender	0.00%	0
Gender nonconforming	0.00%	0
Gender not listed above (write-in)	0.00%	0
	Answered	6
	Skipped	131



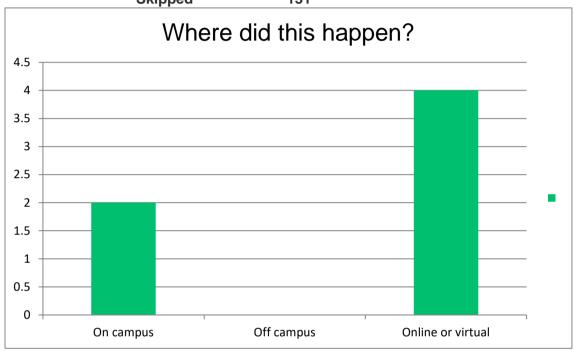
What is the status of the person(s) who committed the behavior at Antioch

Answer Choices	Responses	
Faculty member	100.00%	6
Staff member	0.00%	0
Graduate student instructor	0.00%	0
Other (please specify)	0.00%	0
	Answered	6
	Skipped	131



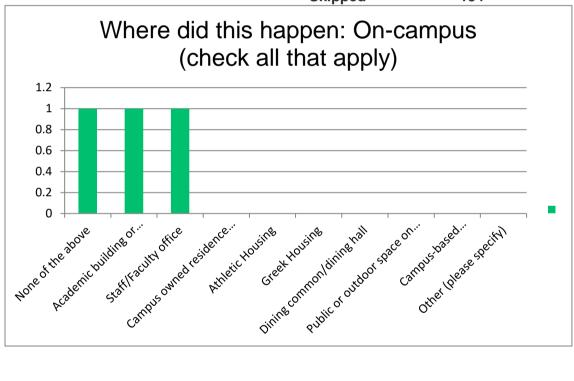
AUNE Sexual Misconduct Climate Survey Where did this happen?

Answer Choices	Responses	
On campus	33.33%	2
Off campus	0.00%	0
Online or virtual	66.67%	4
	Answered	6
	Skipped	131



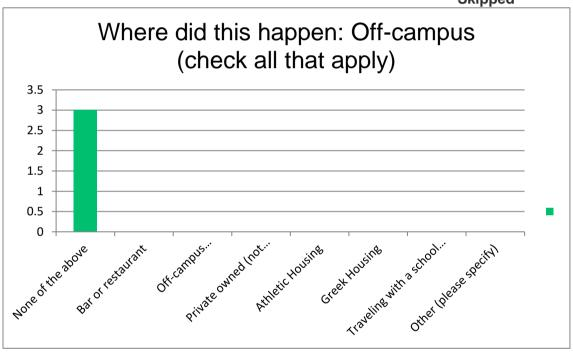
Where did this happen: On-campus (check all that apply)

time of and time mapped on campus (on	Torrain mar approx	
Answer Choices	Responses	
None of the above	33.33%	1
Academic building or classroom	33.33%	1
Staff/Faculty office	33.33%	1
Campus owned residence hall or apartment	0.00%	0
Athletic Housing	0.00%	0
Greek Housing	0.00%	0
Dining common/dining hall	0.00%	0
Public or outdoor space on campus	0.00%	0
Campus-based transportation	0.00%	0
Other (please specify)	0.00%	0
	Answered	3
	Skipped	134
Public or outdoor space on campus Campus-based transportation	0.00% 0.00% 0.00% Answered	



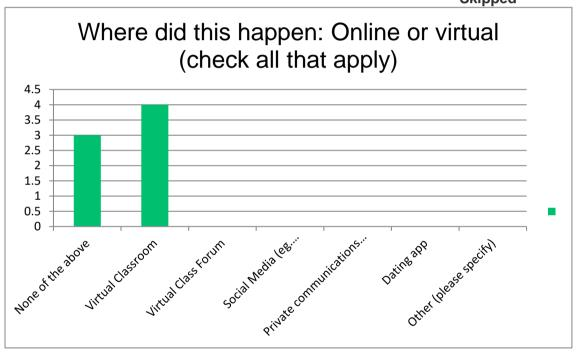
Where did this happen: Off-campus (check all that apply)

	Answered Skipped	3 134
Other (please specify)	0.00%	0
Traveling with a school team, band, or other organization	0.00%	0
Greek Housing	0.00%	0
Athletic Housing	0.00%	0
Private owned (not campus-owned) housing or apartment con	nplex 0.00%	0
Off-campus college/university residence	0.00%	0
Bar or restaurant	0.00%	0
None of the above	100.00%	3
Answer Choices	Responses	
	1 3/	



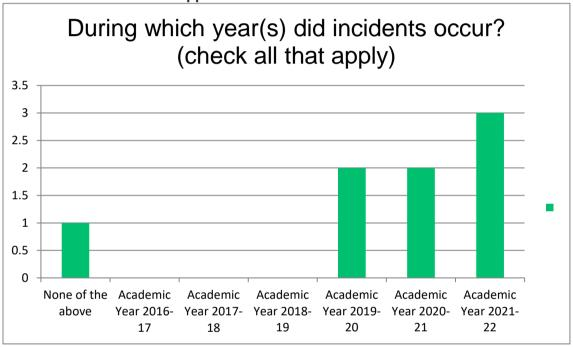
Where did this happen: Online or virtual (check all that apply)

	Skipped	130
	Answered	7
Other (please specify)	0.00%	0
Dating app	0.00%	0
Private communications (eg texting)	0.00%	0
Social Media (eg. Facebook, Instagram, Snapchat, Twitter, TikTok)	0.00%	0
Virtual Class Forum	0.00%	0
Virtual Classroom	57.14%	4
None of the above	42.86%	3
Answer Choices	Responses	
	• /	



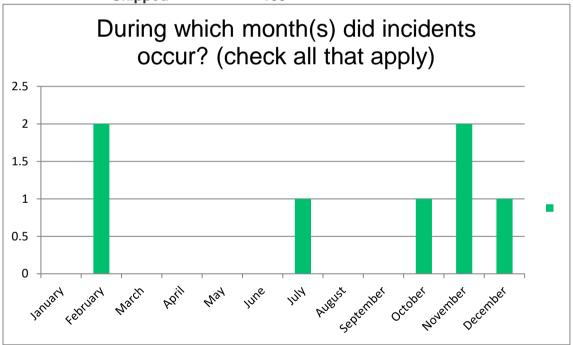
During which year(s) did incidents occur? (check all that apply)

Answer Choices	Responses	
None of the above	14.29%	1
Academic Year 2016-17	0.00%	0
Academic Year 2017-18	0.00%	0
Academic Year 2018-19	0.00%	0
Academic Year 2019-20	28.57%	2
Academic Year 2020-21	28.57%	2
Academic Year 2021-22	42.86%	3
	Answered	7
Skipped		130



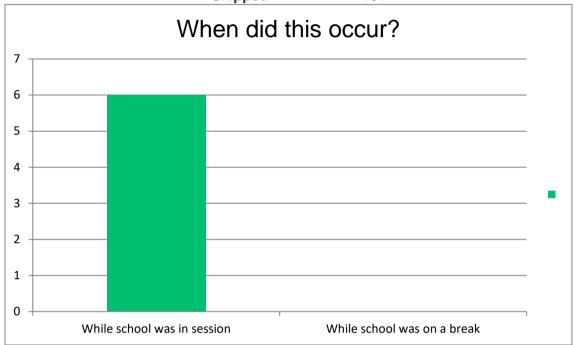
AUNE Sexual Misconduct Climate Survey During which month(s) did incidents occur? (check all that apply)

Answer Choices	Responses	
January	0.00%	0
February	50.00%	2
March	0.00%	0
April	0.00%	0
May	0.00%	0
June	0.00%	0
July	25.00%	1
August	0.00%	0
September	0.00%	0
October	25.00%	1
November	50.00%	2
December	25.00%	1
	Answered	4
	Skipped	133



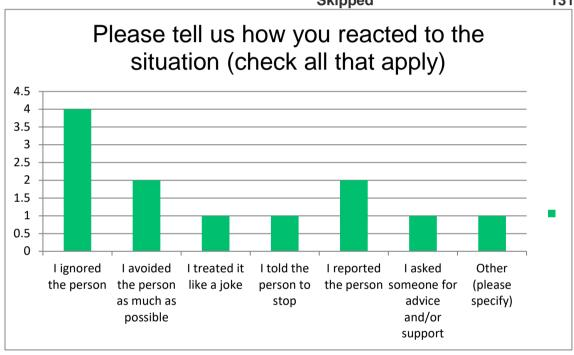
When did this occur?

An	swer Choices	Responses	
While sch	ool was in session	100.00%	6
While school was on a break		0.00%	0
		Answered	6
		Skipped	131



Please tell us how you reacted to the situation (check all that apply)

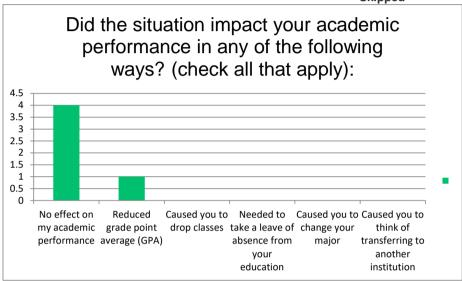
i ioaco ten de iion you ioaciou te iiio ei	dancin (one on an anat ap	/ L. 7 /
Answer Choices	Responses	
I ignored the person	66.67%	4
I avoided the person as much as possible	33.33%	2
I treated it like a joke	16.67%	1
I told the person to stop	16.67%	1
I reported the person	33.33%	2
I asked someone for advice and/or support	16.67%	1
Other (please specify)	16.67%	1
	Answered	6
	Skipped	131



Respondent ID Response Date Other (please specify) Tags
13402416653 Mar 16 2022 0 Got super angry and ranted to friends

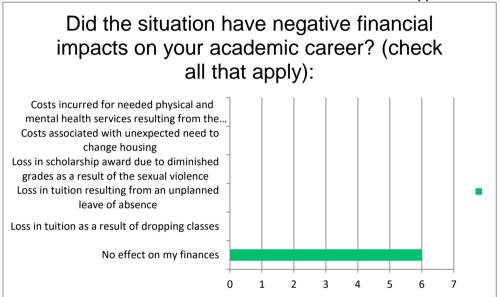
Did the situation impact your academic performance in any of the following ways? (check all that apply):

Answer Choices	Responses	
No effect on my academic performance	80.00%	4
Reduced grade point average (GPA)	20.00%	1
Caused you to drop classes	0.00%	0
Needed to take a leave of absence from your education	0.00%	0
Caused you to change your major	0.00%	0
Caused you to think of transferring to another institution	0.00%	0
	Answered	5
	Skipped	132



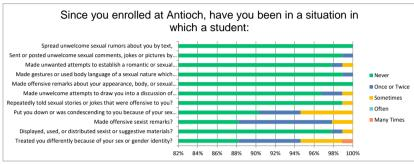
Did the situation have negative financial impacts on your academic career? (check all that apply):

Answer Choices	Responses	
No effect on my finances	100.00%	6
Loss in tuition as a result of dropping classes	0.00%	0
Loss in tuition resulting from an unplanned leave of absence	0.00%	0
Loss in scholarship award due to diminished grades as a result of the	0.00%	0
Costs associated with unexpected need to change housing	0.00%	0
Costs incurred for needed physical and mental health services resulti	0.00%	0
	Answered	6
	Skipped	131



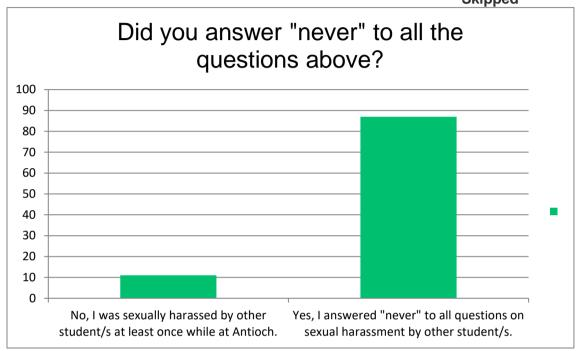
AUNE Sexual Misconduct Climate Survey Since you enrolled at Antioch, have you been in a situation in which a student:

	Never		Once or Twic	e	Sometimes		Often		Many Times		Total
Treated you differently because of your sex or gender identity?	88.17%	82	6.45%	6	4.30%	4	0.00%	0	1.08%	1	93
Displayed, used, or distributed sexist or suggestive materials?	97.85%	91	1.08%	1	1.08%	1	0.00%	0	0.00%	0	93
Made offensive sexist remarks?	88.17%	82	9.68%	9	2.15%	2	0.00%	0	0.00%	0	93
Put you down or was condescending to you because of your sex or ge	90.32%	84	4.30%	4	5.38%	5	0.00%	0	0.00%	0	93
Repeatedly told sexual stories or jokes that were offensive to you?	98.92%	92	0.00%	0	1.08%	1	0.00%	0	0.00%	0	93
Made unwelcome attempts to draw you into a discussion of sexual ma	96.77%	90	2.15%	2	1.08%	1	0.00%	0	0.00%	0	93
Made offensive remarks about your appearance, body, or sexual activ	100.00%	93	0.00%	0	0.00%	0	0.00%	0	0.00%	0	93
Made gestures or used body language of a sexual nature which emba	98.92%	92	1.08%	1	0.00%	0	0.00%	0	0.00%	0	93
Made unwanted attempts to establish a romantic or sexual relationshi	97.85%	91	1.08%	1	1.08%	1	0.00%	0	0.00%	0	93
Sent or posted unwelcome sexual comments, jokes or pictures by tex	98.92%	92	1.08%	1	0.00%	0	0.00%	0	0.00%	0	93
Spread unwelcome sexual rumors about you by text,	100.00%	93	0.00%	0	0.00%	0	0.00%	0	0.00%	0	93
									Answe	ered	93
									Skipp	ed	44



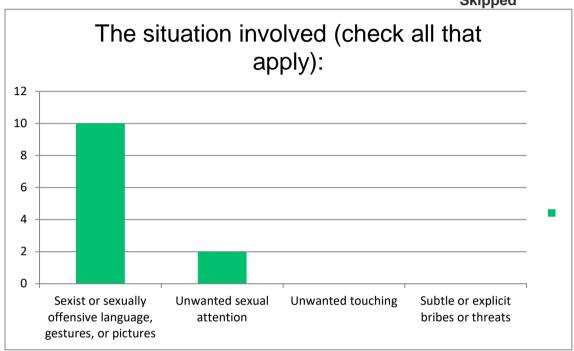
Did you answer "never" to all the questions above?

Answer Choices	Responses	
No, I was sexually harassed by other student/s at least once while at	11.22%	11
Yes, I answered "never" to all questions on sexual harassment by oth	88.78%	87
	Answered	
	Skipped	39



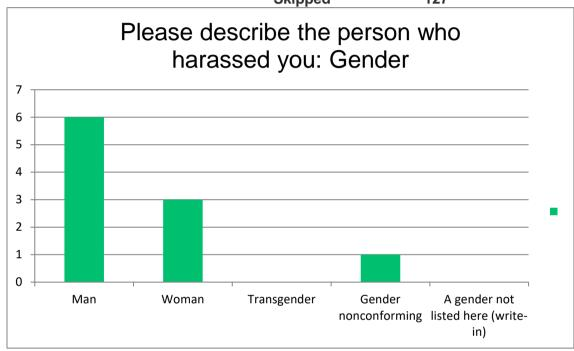
The situation involved (check all that apply):

Answer Choices	Response	S
Sexist or sexually offensive language, gestures, or pictures	100.00%	10
Unwanted sexual attention	20.00%	2
Unwanted touching	0.00%	0
Subtle or explicit bribes or threats	0.00%	0
	Answered	10
	Skipped	127



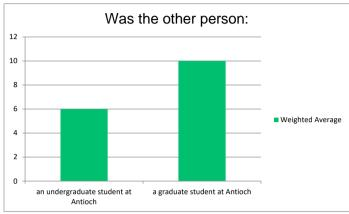
Please describe the person who harassed you: Gender

	Skipped	127
	Answered	10
A gender not listed here (write-in)	0.00%	0
Gender nonconforming	10.00%	1
Transgender	0.00%	0
Woman	30.00%	3
Man	60.00%	6
Answer Choices	Responses	;
The state of the s	,	



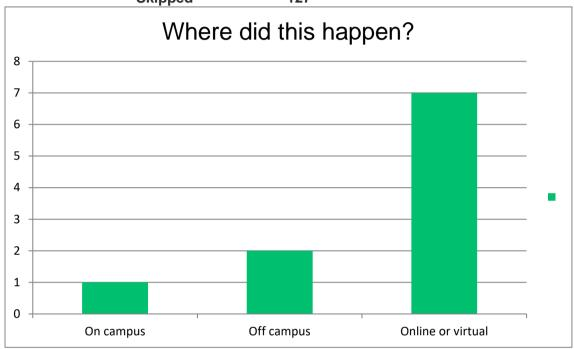
AUNE Sexual Misconduct Climate Survey Was the other person:

	Yes		No		I don't know		Total	Weighted Average
an undergraduate student at Antioch	0.00%	0	85.71%	6	14.29%	1	7	6
a graduate student at Antioch	100.00%	10	0.00%	0	0.00%	0	10	10
						Ans	swered	10
						Ski	pped	127



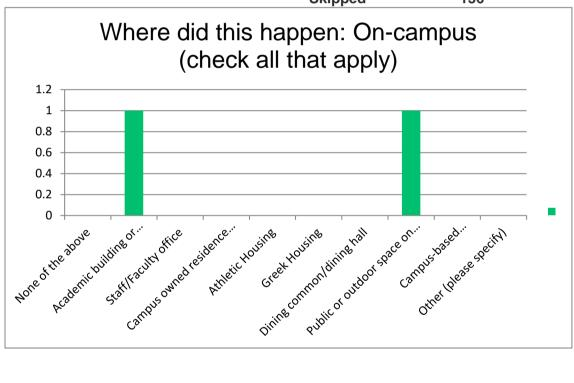
AUNE Sexual Misconduct Climate Survey Where did this happen?

Answer Choices	Responses	
On campus	10.00%	1
Off campus	20.00%	2
Online or virtual	70.00%	7
	Answered	10
	Skipped	127



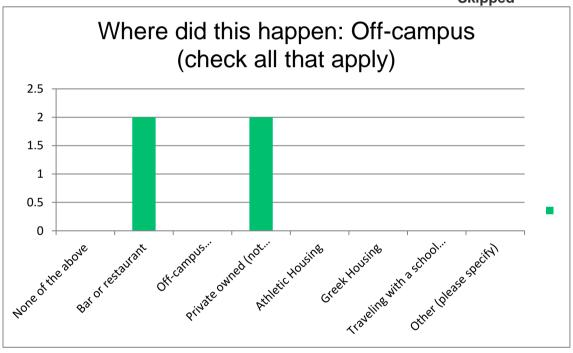
Where did this happen: On-campus (check all that apply)

A 01 :	Б.	
Answer Choices	Responses	
None of the above	0.00%	0
Academic building or classroom	100.00%	1
Staff/Faculty office	0.00%	0
Campus owned residence hall or apartment	0.00%	0
Athletic Housing	0.00%	0
Greek Housing	0.00%	0
Dining common/dining hall	0.00%	0
Public or outdoor space on campus	100.00%	1
Campus-based transportation	0.00%	0
Other (please specify)	0.00%	0
	Answered	1
	Skipped	136



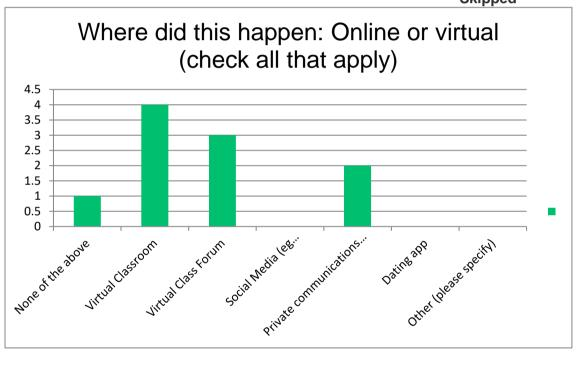
Where did this happen: Off-campus (check all that apply)

	Skipped	135
	Answered	2
Other (please specify)	0.00%	0
Traveling with a school team, band, or other organization	0.00%	0
Greek Housing	0.00%	0
Athletic Housing	0.00%	0
Private owned (not campus-owned) housing or apartment complex	100.00%	2
Off-campus college/university residence	0.00%	0
Bar or restaurant	100.00%	2
None of the above	0.00%	0
Answer Choices	Responses	
Time to the time mapped of the time time apply)		



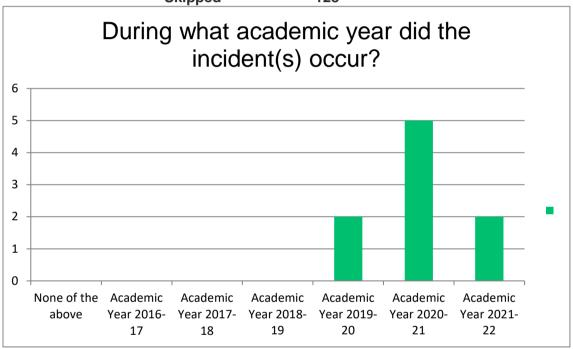
Where did this happen: Online or virtual (check all that apply)

	Skipped	128
	Answered	9
Other (please specify)	0.00%	0
Dating app	0.00%	0
Private communications (eg texting)	22.22%	2
Social Media (eg Facebook, Instagram, Snapchat, Twitter, TikTok)	0.00%	0
Virtual Class Forum	33.33%	3
Virtual Classroom	44.44%	4
None of the above	11.11%	1
Answer Choices	Responses	
	• /	



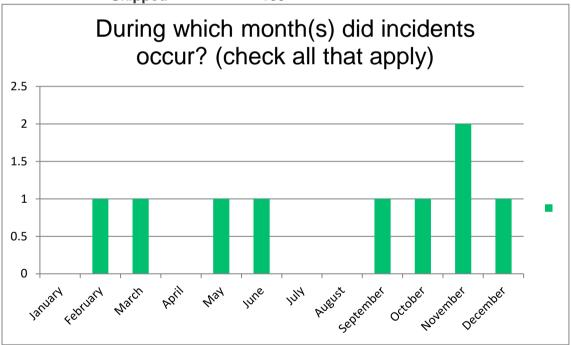
AUNE Sexual Misconduct Climate Survey During what academic year did the incident(s) occur?

Answer Choices	Responses	
None of the above	0.00%	0
Academic Year 2016-17	0.00%	0
Academic Year 2017-18	0.00%	0
Academic Year 2018-19	0.00%	0
Academic Year 2019-20	22.22%	2
Academic Year 2020-21	55.56%	5
Academic Year 2021-22	22.22%	2
	Answered	9
	Skipped	128



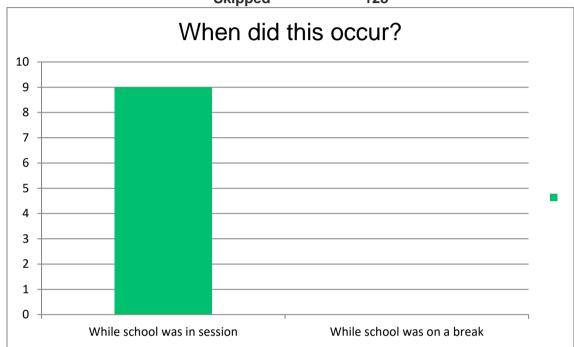
AUNE Sexual Misconduct Climate Survey **During which month(s) did incidents occur? (check all that apply)**

Answered		
December	25.00%	1
November	50.00%	2
October	25.00%	1
September	25.00%	1
August	0.00%	0
July	0.00%	0
June	25.00%	1
May	25.00%	1
April	0.00%	0
March	25.00%	1
February	25.00%	1
January	0.00%	0
Answer Choices	Responses	



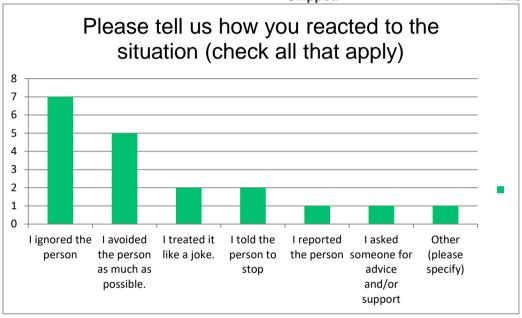
When did this occur?

Answer Choices	Responses	
While school was in sessio	n 100.00%	9
While school was on a brea	ak 0.00%	0
	Answered	9
	Skipped	128



Please tell us how you reacted to the situation (check all that apply)

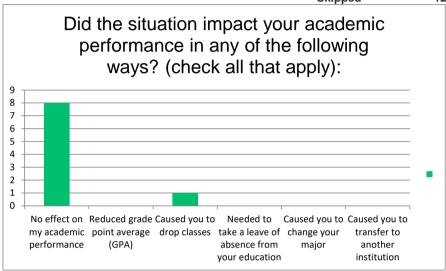
11.11% Answered	1 9
11.11%	1
11.11%	1
11.11%	1
22.22%	2
22.22%	2
55.56%	5
77.78%	7
Responses	
	77.78% 55.56% 22.22% 22.22% 11.11% 11.11%



Respondent ID Response Date Other (please specify) Tags
13400296677 Mar 15 2022 0 I just stopped talking when they were around

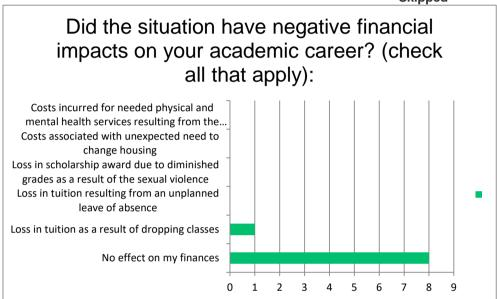
Did the situation impact your academic performance in any of the following ways? (check all that apply):

Anguar Chainna	Daananaa	
Answer Choices	Responses	
No effect on my academic performance	88.89%	8
Reduced grade point average (GPA)	0.00%	0
Caused you to drop classes	11.11%	1
Needed to take a leave of absence from your education	0.00%	0
Caused you to change your major	0.00%	0
Caused you to transfer to another institution	0.00%	0
	Answered	9
	Skipped	128



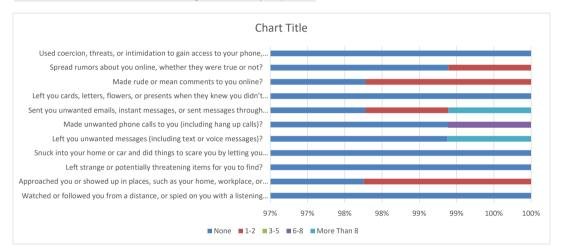
Did the situation have negative financial impacts on your academic career? (check all that apply):

Answer Choices	Responses	
No effect on my finances	88.89%	8
Loss in tuition as a result of dropping classes	11.11%	1
Loss in tuition resulting from an unplanned leave of absence	0.00%	0
Loss in scholarship award due to diminished grades as a result of the	0.00%	0
Costs associated with unexpected need to change housing	0.00%	0
Costs incurred for needed physical and mental health services resulti	0.00%	0
	Answered	9
	Skipped	128



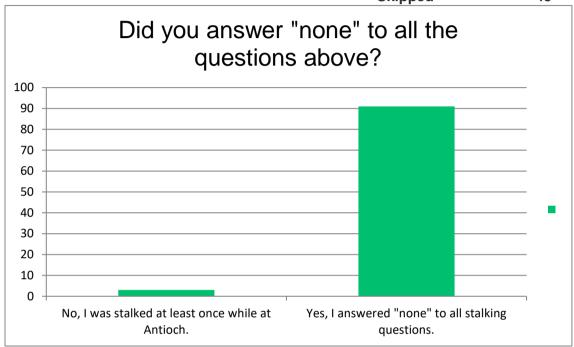
Instructions: How many times have one or more people done the following things to you since you enrolled at Antioch?

	None	1-2	3-5	6-8	More Than 8
Watched or followed you from a distance, or spied on you with a lister	r 89	0	0	0	0
Approached you or showed up in places, such as your home, workpla	87	2	0	0	0
Left strange or potentially threatening items for you to find?	89	0	0	0	0
Snuck into your home or car and did things to scare you by letting you	. 89	0	0	0	0
Left you unwanted messages (including text or voice messages)?	88	0	0	0	1
Made unwanted phone calls to you (including hang up calls)?	89	0	0	1	0
Sent you unwanted emails, instant messages, or sent messages thro	88	1	0	0	1
Left you cards, letters, flowers, or presents when they knew you didn'	1 89	0	0	0	0
Made rude or mean comments to you online?	88	2	0	0	0
Spread rumors about you online, whether they were true or not?	89	1	0	0	0
Used coercion, threats, or intimidation to gain access to your phone,	90	0	0	0	0



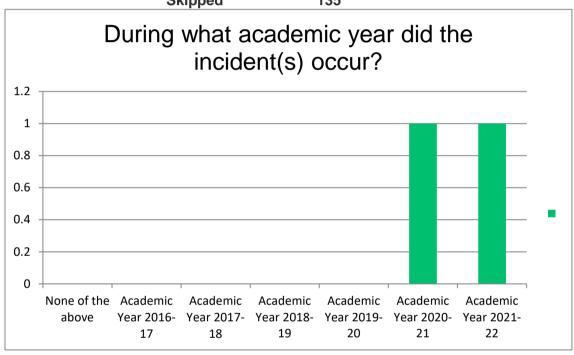
AUNE Sexual Misconduct Climate Survey Did you answer "none" to all the questions above?

	Skipped	43
	Answered	94
Yes, I answered "none" to all stalking questions	96.81%	91
No, I was stalked at least once while at Antioch	. 3.19%	3
Answer Choices	Responses	



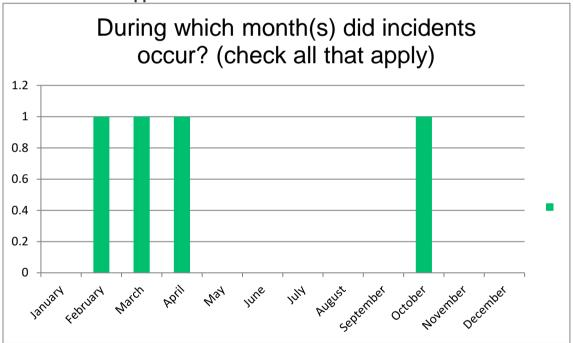
AUNE Sexual Misconduct Climate Survey **During what academic year did the incident(s) occur?**

	•	•
Answer Choices	Responses	
None of the above	0.00%	0
Academic Year 2016-17	0.00%	0
Academic Year 2017-18	0.00%	0
Academic Year 2018-19	0.00%	0
Academic Year 2019-20	0.00%	0
Academic Year 2020-21	50.00%	1
Academic Year 2021-22	50.00%	1
	Answered	2
	Skipped	135



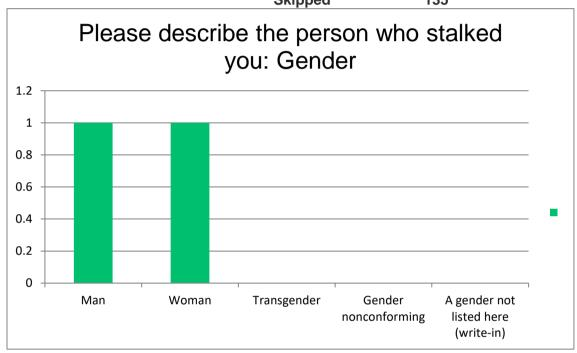
AUNE Sexual Misconduct Climate Survey **During which month(s) did incidents occur? (check all that apply)**

Answer Choices	Responses	
January	0.00%	0
February	50.00%	1
March	50.00%	1
April	50.00%	1
May	0.00%	0
June	0.00%	0
July	0.00%	0
August	0.00%	0
September	0.00%	0
October	50.00%	1
November	0.00%	0
December	0.00%	0
	Answered	2
	Skipped	135



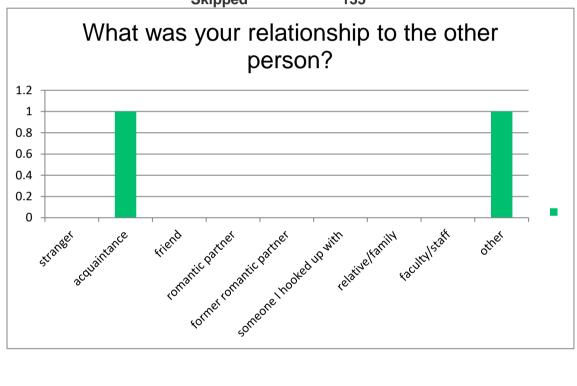
Please describe the person who stalked you: Gender

	Skipped	135
	Answered	2
A gender not listed here (write-in)	0.00%	0
Gender nonconforming	0.00%	0
Transgender	0.00%	0
Woman	50.00%	1
Man	50.00%	1
Answer Choices	Responses	
	,	



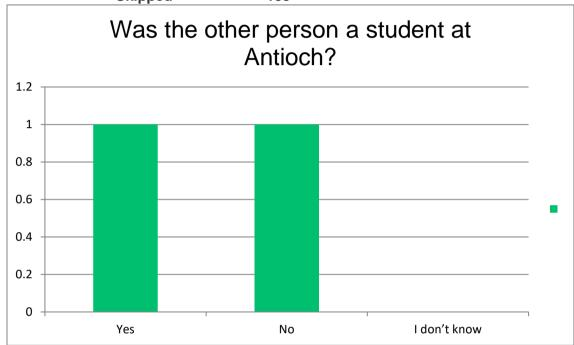
AUNE Sexual Misconduct Climate Survey What was your relationship to the other person?

Skipped	
Answered	
50.00%	1
0.00%	0
0.00%	0
0.00%	0
0.00%	0
0.00%	0
0.00%	0
50.00%	1
0.00%	0
Responses	
	0.00% 50.00% 0.00% 0.00% 0.00% 0.00% 0.00% 50.00%



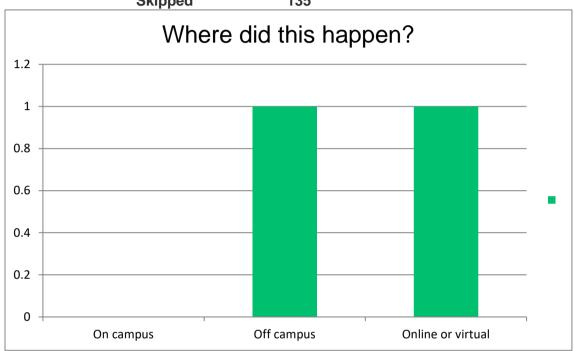
AUNE Sexual Misconduct Climate Survey Was the other person a student at Antioch?

Answer Choices	Responses	
Yes	50.00%	1
No	50.00%	1
I don't know	0.00%	0
	Answered	2
	Skipped	135



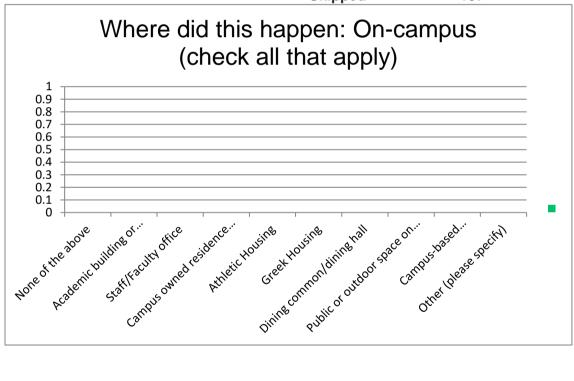
AUNE Sexual Misconduct Climate Survey Where did this happen?

	1 1	
Answer Choices	Responses	
On campus	0.00%	0
Off campus	50.00%	1
Online or virtual	50.00%	1
Answered		2
	Skipped	135



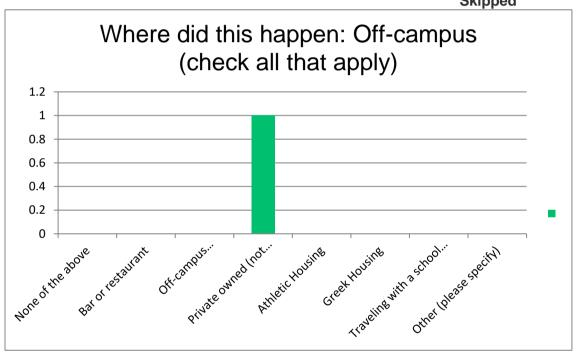
Where did this happen: On-campus (check all that apply)

		Answered Skipped	0 137
Other (please specify)		0.00%	0
Campus-based transporta	tion	0.00%	0
Public or outdoor space or	n campus	0.00%	0
Dining common/dining hal	I	0.00%	0
Greek Housing		0.00%	0
Athletic Housing		0.00%	0
Campus owned residence	hall or apartment	0.00%	0
Staff/Faculty office		0.00%	0
Academic building or class	sroom	0.00%	0
None of the above		0.00%	0
Answer Che	oices	Responses	
Trior o ara tino nappoin on oampao (onook an that apply)			



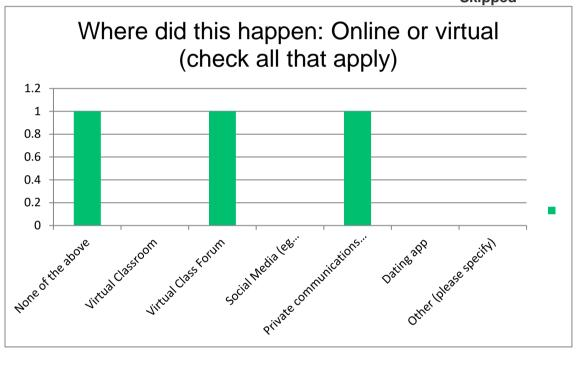
Where did this happen: Off-campus (check all that apply)

Time to the implementation of the contract apply)		
Answer Choices	Responses	
None of the above	0.00%	0
Bar or restaurant	0.00%	0
Off-campus college/university residence	0.00%	0
Private owned (not campus-owned) housing or apartment complex	100.00%	1
Athletic Housing	0.00%	0
Greek Housing	0.00%	0
Traveling with a school team, band, or other organization	0.00%	0
Other (please specify)	0.00%	0
	Answered	1
	Skipped	136



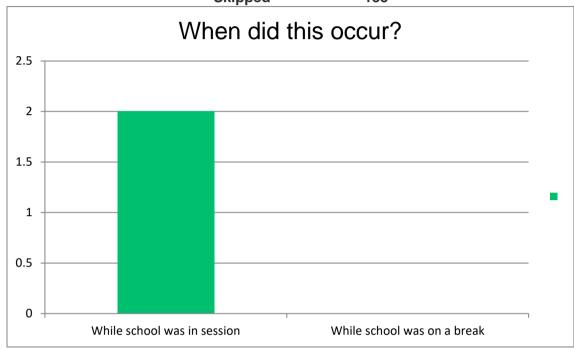
Where did this happen: Online or virtual (check all that apply)

	Skipped	135
	Answered	2
Other (please specify)	0.00%	0
Dating app	0.00%	0
Private communications (eg texting)	50.00%	1
Social Media (eg Facebook, Instagram, Snapchat, Twitter, TikTok)	0.00%	0
Virtual Class Forum	50.00%	1
Virtual Classroom	0.00%	0
None of the above	50.00%	1
Answer Choices	Responses	
	• /	



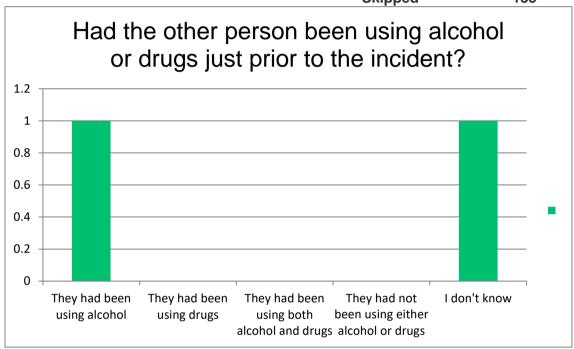
When did this occur?

Answer Choices	Responses	
While school was in session	100.00%	2
While school was on a break	0.00%	0
Answered		2
	Skipped	135




Had the other person been using alcohol or drugs just prior to the incident?

	Skipped	135
	Answered	2
I don't know	50.00%	1
They had not been using either alcohol or drugs	0.00%	0
They had been using both alcohol and drugs	0.00%	0
They had been using drugs	0.00%	0
They had been using alcohol	50.00%	1
Answer Choices	Responses	3



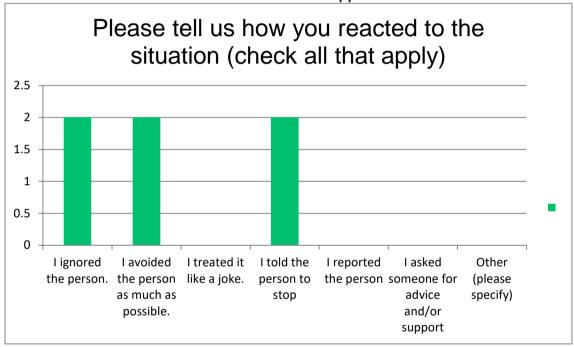
AUNE Sexual Misconduct Climate Survey
Had you been using alcohol or drugs just prior to the incident? Keep in mind that youare in no way responsible for the incident that occurred, even if you had been using alcoholor drugs just prior to the incident.

Answer Choices	Responses	
I had been using alcohol	0.00%	0
I had been using drugs	0.00%	0
I had been using both alcohol and drugs	0.00%	0
I had not been using either alcohol or drugs	100.00%	2
	Answered	2



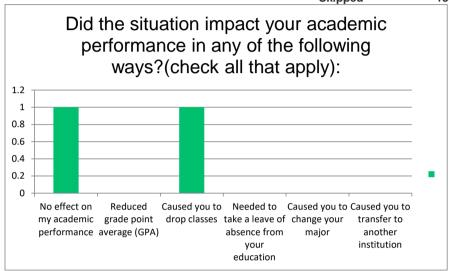
Please tell us how you reacted to the situation (check all that apply)

	Skipped	135
	Answered	2
Other (please specify)	0.00%	0
I asked someone for advice and/or support	0.00%	0
I reported the person	0.00%	0
I told the person to stop	100.00%	2
I treated it like a joke.	0.00%	0
I avoided the person as much as possible.	100.00%	2
I ignored the person.	100.00%	2
Answer Choices	Responses	
	· · · · · · · · · · · · · · · · · · ·	



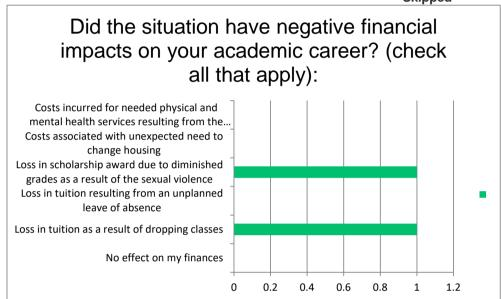
Did the situation impact your academic performance in any of the following ways?(check all that apply):

	Skipped	135
	Answered	2
Caused you to transfer to another institution	0.00%	0
Caused you to change your major	0.00%	0
Needed to take a leave of absence from your education	0.00%	0
Caused you to drop classes	50.00%	1
Reduced grade point average (GPA)	0.00%	0
No effect on my academic performance	50.00%	1
Answer Choices	Responses	i
	•	



Did the situation have negative financial impacts on your academic career? (check all that apply):

Answer Choices	Responses	
No effect on my finances	0.00%	0
Loss in tuition as a result of dropping classes	50.00%	1
Loss in tuition resulting from an unplanned leave of absence	0.00%	0
Loss in scholarship award due to diminished grades as a result of the	50.00%	1
Costs associated with unexpected need to change housing	0.00%	0
Costs incurred for needed physical and mental health services resulti	0.00%	0
	Answered	2
	Skipped	135



AUNE Sexual Misconduct Climate Survey

Answer the next questions about any hook-up, boyfriend, girlfriend, husband, or wife you have had, including exes, or any other individual regardless of the length of the relationship, since you enrolled at Antioch.

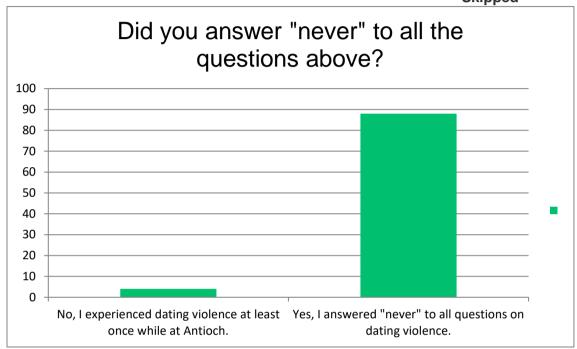
Never Once or Twic Sometimes Often Many Times

	140401	OTICE OF TWIC	Confictinics	OILCII	IVICITY TITLES
The person threatened to hurt me and I thought I might really get	hu 86	2	0	0	0
The person pushed, grabbed, or shook me.	84	2	1	0	1
The person hit me.	86	1	1	0	0
The person beat me up.	87	0	0	0	0
The person stole or destroyed my property.	88	0	0	0	0
The person scared me without laying a hand on me.	85	2	0	0	1




AUNE Sexual Misconduct Climate Survey Did you answer "never" to all the questions above?

Answer Choices	Responses	
No, I experienced dating violence at least once while at Antioch.	4.35%	4
Yes, I answered "never" to all questions on dating violence.	95.65%	88
	Answered	92
	Skipped	45



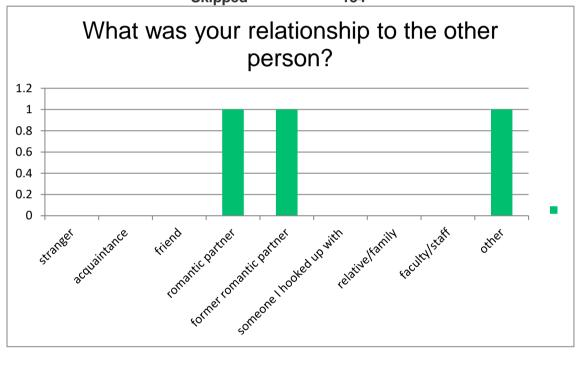
AUNE Sexual Misconduct Climate Survey Please describe the other person: Gender

•		
Answer Choices	Responses	
Man	100.00%	3
Woman	0.00%	0
Transgender	0.00%	0
Gender nonconforming	0.00%	0
A gender not listed here (write-in)	0.00%	0
	Answered	3
	Skipped	134



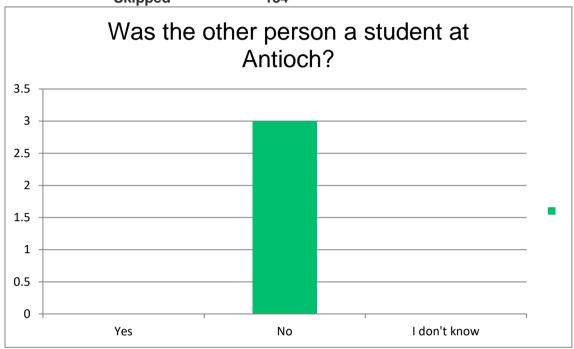
AUNE Sexual Misconduct Climate Survey What was your relationship to the other person?

	•	•
Answer Choice	ces Response	S
stranger	0.00%	0
acquaintance	0.00%	0
friend	0.00%	0
romantic partner	33.33%	1
former romantic pa	rtner 33.33%	1
someone I hooked	up with 0.00%	0
relative/family	0.00%	0
faculty/staff	0.00%	0
other	33.33%	1
	Answered	3
	Skipped	134
I .		



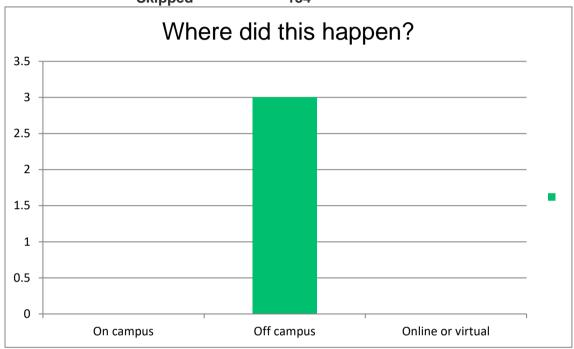
AUNE Sexual Misconduct Climate Survey Was the other person a student at Antioch?

Answer Choices	Responses	
Yes	0.00%	0
No	100.00%	3
I don't know	0.00%	0
	Answered	3
	Skipped	134



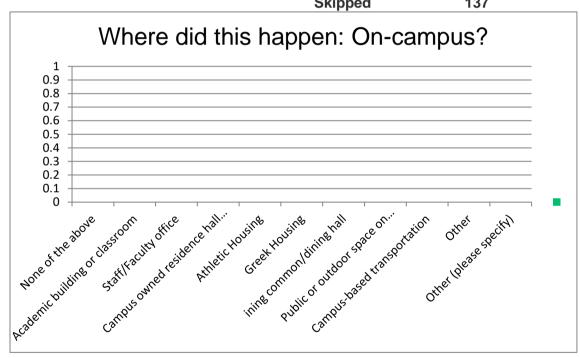
AUNE Sexual Misconduct Climate Survey Where did this happen?

	• •	
Answer Choices	Responses	
On campus	0.00%	0
Off campus	100.00%	3
Online or virtual	0.00%	0
	Answered	3
	Skipped	134



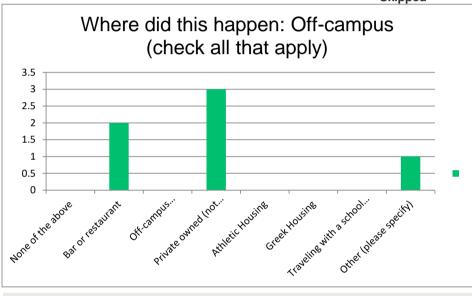
Where did this happen: On-campus?

Answer Choices	Responses	
None of the above	0.00%	0
Academic building or classroom	0.00%	0
Staff/Faculty office	0.00%	0
Campus owned residence hall or apartment	0.00%	0
Athletic Housing	0.00%	0
Greek Housing	0.00%	0
ining common/dining hall	0.00%	0
Public or outdoor space on campus	0.00%	0
Campus-based transportation	0.00%	0
Other	0.00%	0
Other (please specify)	0.00%	0
	Answered	0
	Skipped	137



Where did this happen: Off-campus (check all that apply)

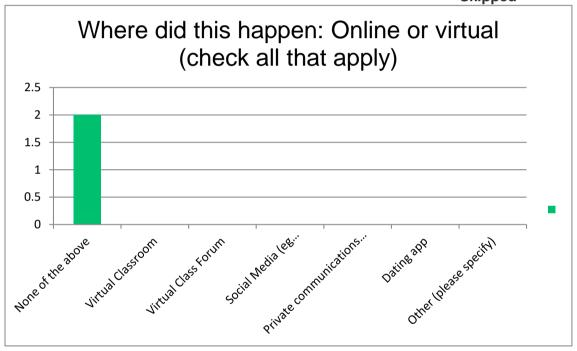
	_	
Answer Choices	Respons	ses
None of the above	0.00%	0
Bar or restaurant	66.67%	2
Off-campus college/university residence	0.00%	0
Private owned (not campus-owned) housing or apartment complex	100.00%	3
Athletic Housing	0.00%	0
Greek Housing	0.00%	0
Traveling with a school team, band, or other organization	0.00%	0
Other (please specify)	33.33%	1
	Answered	3
	Skipped	134



Respondent ID Response Date Other (please specify) Tags
13397564789 Mar 15 2022 1 workplace

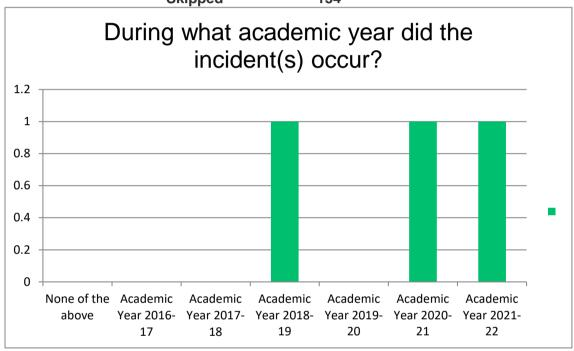
Where did this happen: Online or virtual (check all that apply)

	Skipped	135
	Answered	2
Other (please specify)	0.00%	0
Dating app	0.00%	0
Private communications (eg texting)	0.00%	0
Social Media (eg Facebook, Instagram, Snapchat, Twitter, TikTok)	0.00%	0
Virtual Class Forum	0.00%	0
Virtual Classroom	0.00%	0
None of the above	100.00%	2
Answer Choices	Responses	
	• /	



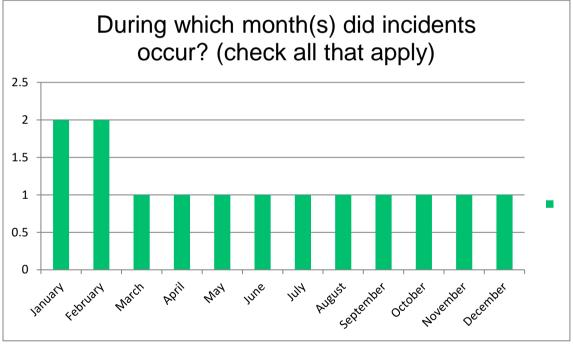
AUNE Sexual Misconduct Climate Survey During what academic year did the incident(s) occur?

	•	•
Answer Choices	Responses	
None of the above	0.00%	0
Academic Year 2016-17	0.00%	0
Academic Year 2017-18	0.00%	0
Academic Year 2018-19	33.33%	1
Academic Year 2019-20	0.00%	0
Academic Year 2020-21	33.33%	1
Academic Year 2021-22	33.33%	1
	Answered	3
	Skipped	134



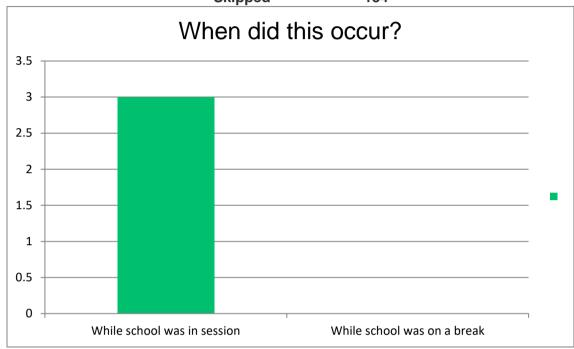
AUNE Sexual Misconduct Climate Survey During which month(s) did incidents occur? (check all that apply)

Answer Choices	Responses	
January	100.00%	2
February	100.00%	2
March	50.00%	1
April	50.00%	1
May	50.00%	1
June	50.00%	1
July	50.00%	1
August	50.00%	1
September	50.00%	1
October	50.00%	1
November	50.00%	1
December	50.00%	1
	Answered	2
	Skipped	135



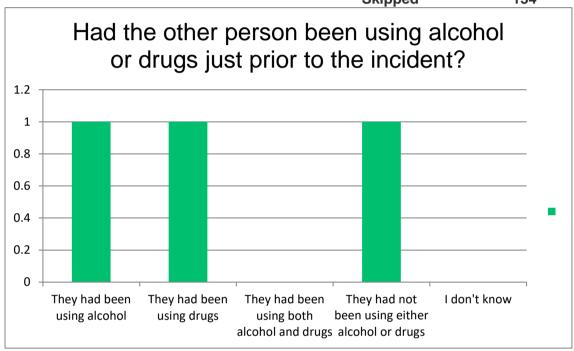
When did this occur?

Answer Choices	Responses	
While school was in session	100.00%	3
While school was on a break	0.00%	0
	Answered	3
	Skipped	134



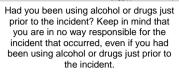
Had the other person been using alcohol or drugs just prior to the incident?

Answer Choices	Responses	
They had been using alcohol	33.33%	1
They had been using drugs	33.33%	1
They had been using both alcohol and drugs	0.00%	0
They had not been using either alcohol or drugs	33.33%	1
I don't know	0.00%	0
	Answered	3
	Skipped	134



AUNE Sexual Misconduct Climate Survey
Had you been using alcohol or drugs just prior to the incident? Keep in mind that you are in no way responsible for the incident that occurred, even if you had been using alcohol or drugs just prior to the incident.

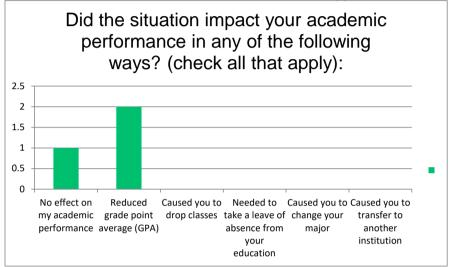
Answer Choices	Responses		
I had been using alcohol	33.33%	1	
I had been using drugs	0.00%	0	
I had been using both alcohol and drugs	0.00%	0	
I had not been using either alcohol or drugs	66.67%	2	
	Answered	3	
	Ckinned 1	124	





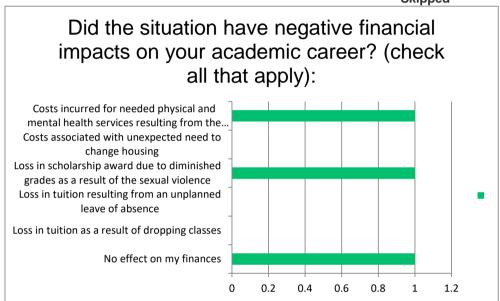
Did the situation impact your academic performance in any of the following ways? (check all that apply):

Answer Choices No effect on my academic performance Reduced grade point average (GPA) Caused you to drop classes Needed to take a leave of absence from your education Caused you to change your major Caused you to transfer to another institution Answered Skipped 33.33% 1 66.67% 2 0.00% 0 0.00% 0 Answered 3 Skipped 134		•	_
Reduced grade point average (GPA) 66.67% 2 Caused you to drop classes 0.00% 0 Needed to take a leave of absence from your education 0.00% 0 Caused you to change your major 0.00% 0 Caused you to transfer to another institution 0.00% Answered 3	Answer Choices	Responses	
Caused you to drop classes Needed to take a leave of absence from your education Caused you to change your major Caused you to transfer to another institution O.00% O.00% O.00% Answered Answered	No effect on my academic performance	33.33%	1
Needed to take a leave of absence from your education 0.00% 0 Caused you to change your major 0.00% 0 Caused you to transfer to another institution 0.00% 0 Answered 3	Reduced grade point average (GPA)	66.67%	2
Caused you to change your major 0.00% 0 Caused you to transfer to another institution 0.00% 0 Answered 3	Caused you to drop classes	0.00%	0
Caused you to transfer to another institution 0.00% 0 Answered 3	Needed to take a leave of absence from your education	0.00%	0
Answered 3	Caused you to change your major	0.00%	0
	Caused you to transfer to another institution	0.00%	0
Skipped 134		Answered	3
		Skipped	134



Did the situation have negative financial impacts on your academic career? (check all that apply):

Answer Choices	Responses	
No effect on my finances	33.33%	1
Loss in tuition as a result of dropping classes	0.00%	0
Loss in tuition resulting from an unplanned leave of absence	0.00%	0
Loss in scholarship award due to diminished grades as a result of the	33.33%	1
Costs associated with unexpected need to change housing	0.00%	0
Costs incurred for needed physical and mental health services resulti	33.33%	1
	Answered	3
	Skipped	134



AUNE Sexual Misconduct Climate Survey

Someone touched, kissed, or rubbed up against the private areas of my body (lips, breast/chest, crotch or butt) or removed some of my clothes without my consent (but did not attempt sexual penetration) by:

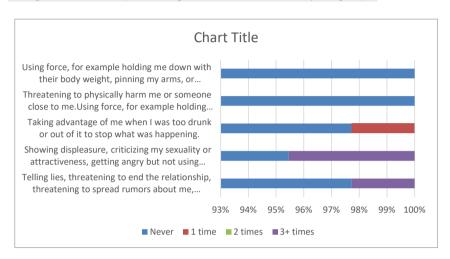
| Author | Climate |

	Never	1 time	2 times	3+ times
Telling lies, threatening to end the relationship, threatening to spread	84	1	0	2
Showing displeasure, criticizing my sexuality or attractiveness, getting	82	1	0	4
Taking advantage of me when I was too drunk or out of it to stop what	83	3	0	0
Threatening to physically harm me or someone close to me. Using for	87	0	0	0
Using force, for example holding me down with their body weight, pinr	86	0	0	1



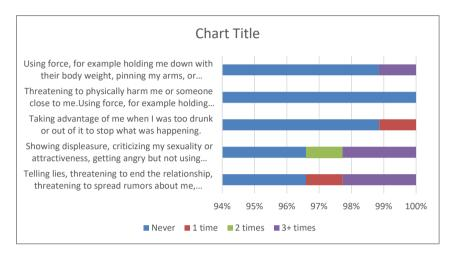
Someone had oral sex with me or made me have oral sex with them without my consent by:

	Never	1 time	2 times	3+ times	
Telling lies, threatening to end the relationship, threatening to spread	86	3	0	0	2
Showing displeasure, criticizing my sexuality or attractiveness, gettin	84	4	0	0	4
Taking advantage of me when I was too drunk or out of it to stop what	86	3	2	0	0
Threatening to physically harm me or someone close to me. Using fo	88	3	0	0	0
Using force, for example holding me down with their body weight, pin	87	7	0	0	0



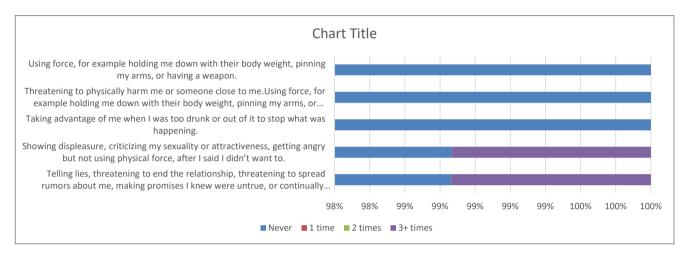
Someone put their penis, fingers, or other objects into my vagina without my consent by:

	Never	1 time	2 times	3+ times
Telling lies, threatening to end the relationship, threatening to spread	d 85	1	0	2
Showing displeasure, criticizing my sexuality or attractiveness, gettin	! 85	0	1	2
Taking advantage of me when I was too drunk or out of it to stop what	87	1	0	0
Threatening to physically harm me or someone close to me. Using fo	ı 88	0	0	0
Using force, for example holding me down with their body weight, pir	n 86	0	0	1



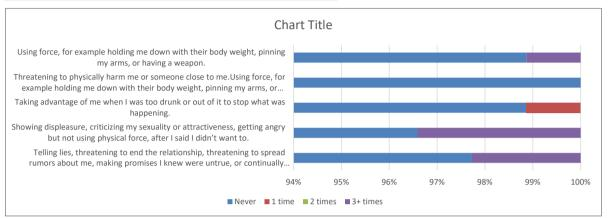
Someone put their penis, fingers, or other objects into my butt without my consent by:

	Never	1 time	2 times	3+ times	
Telling lies, threatening to end the relationship, threatening to s	pread	87	0	0	1
Showing displeasure, criticizing my sexuality or attractiveness,	getting	87	0	0	1
Taking advantage of me when I was too drunk or out of it to sto	p wha	88	0	0	0
Threatening to physically harm me or someone close to me.Usi	ng foi	88	0	0	0
Using force, for example holding me down with their body weight	nt, pin	88	0	0	0



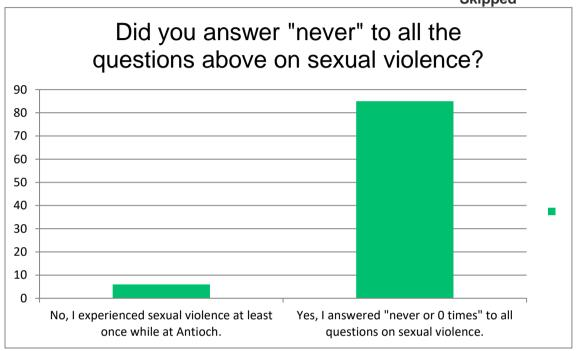
Even though it didn't happen, someone TRIED to have oral, anal, or vaginal sex with me without my consent by:

	Never	1 time	2 times	3+ times
Telling lies, threatening to end the relationship, threatening to spread	86	0	0	2
Showing displeasure, criticizing my sexuality or attractiveness, getting	85	0	0	3
Taking advantage of me when I was too drunk or out of it to stop what	87	1	0	0
Threatening to physically harm me or someone close to me. Using for	88	0	0	0
Using force, for example holding me down with their body weight, pin	87	0	0	1



Did you answer "never" to all the questions above on sexual violence?

Answer Choices	Responses	
No, I experienced sexual violence at least once while at Antioch.	6.59%	6
Yes, I answered "never or 0 times" to all questions on sexual violence	93.41%	85
	Answered	91
	Skipped	46



AUNE Sexual Misconduct Climate Survey
On the last several pages of the survey, you reported that someone had oral, anal, or vaginal sex with you without your consent, either multiple times or using multiple strategies since you enrolled at Antioch.

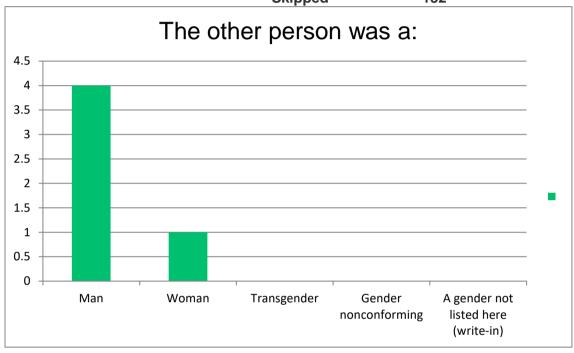
Answer Choices
Responses
All of the experiences were with the same person.
These experiences were with more than one person.
Answered
5
Skipped
132

On the last several pages of the survey, you reported that someone had oral, anal, or vaginal sex with you without your consent, either multiple times or using multiple strategies since you enrolled at Antioch.



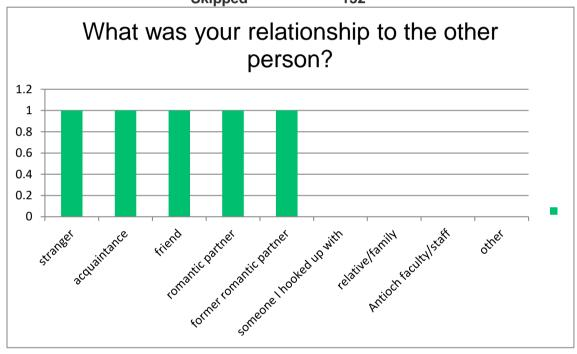
The other person was a:

	Skipped	132
	Answered	5
A gender not listed here (write-in)	0.00%	0
Gender nonconforming	0.00%	0
Transgender	0.00%	0
Woman	20.00%	1
Man	80.00%	4
Answer Choices	Responses	



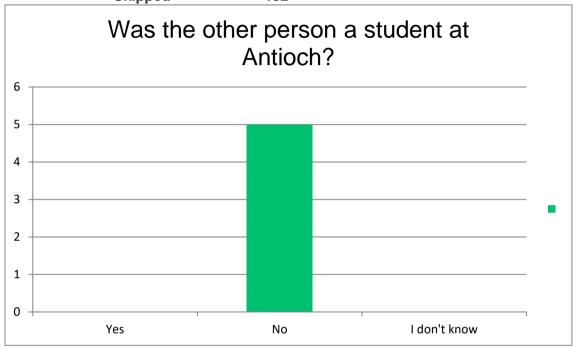
AUNE Sexual Misconduct Climate Survey What was your relationship to the other person?

Answer Choices	Responses	
stranger	20.00%	1
acquaintance	20.00%	1
friend	20.00%	1
romantic partner	20.00%	1
former romantic partner	20.00%	1
someone I hooked up with	0.00%	0
relative/family	0.00%	0
Antioch faculty/staff	0.00%	0
other	0.00%	0
	Answered	5
	Skipped	132



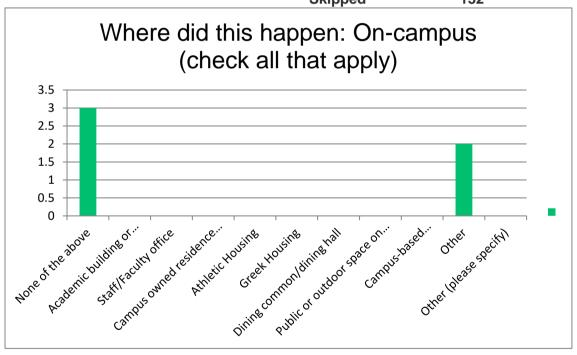
AUNE Sexual Misconduct Climate Survey Was the other person a student at Antioch?

Answer Choices	Responses	
Yes	0.00%	0
No	100.00%	5
I don't know	0.00%	0
	Answered	5
	Skipped	132



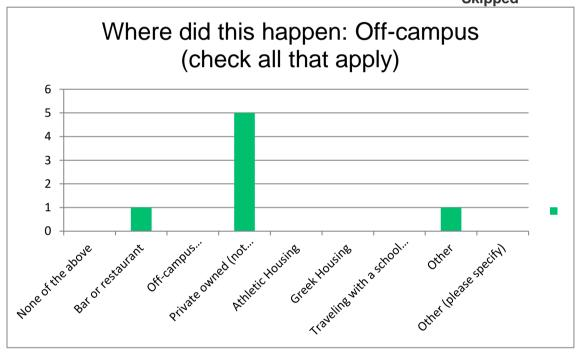
Where did this happen: On-campus (check all that apply)

Answer Choices	Responses	
None of the above	60.00%	3
Academic building or classroom	0.00%	0
Staff/Faculty office	0.00%	0
Campus owned residence hall or apartment	0.00%	0
Athletic Housing	0.00%	0
Greek Housing	0.00%	0
Dining common/dining hall	0.00%	0
Public or outdoor space on campus	0.00%	0
Campus-based transportation	0.00%	0
Other	40.00%	2
Other (please specify)	0.00%	0
	Answered	5
	Skipped	132



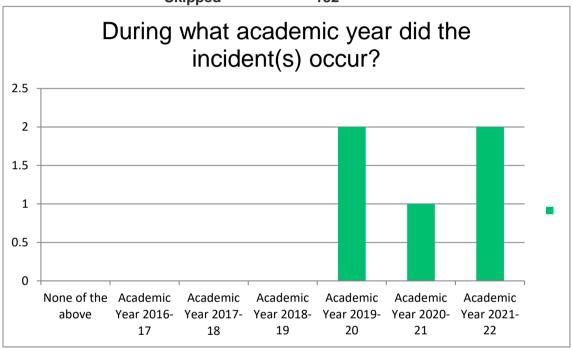
Where did this happen: Off-campus (check all that apply)

Answer Choices	Responses	3
None of the above	0.00%	0
Bar or restaurant	20.00%	1
Off-campus college/university residence	0.00%	0
Private owned (not campus-owned) housing or apartment complex	100.00%	5
Athletic Housing	0.00%	0
Greek Housing	0.00%	0
Traveling with a school team, band, or other organization	0.00%	0
Other	20.00%	1
Other (please specify)	0.00%	0
	Answered	5
	Skipped	132



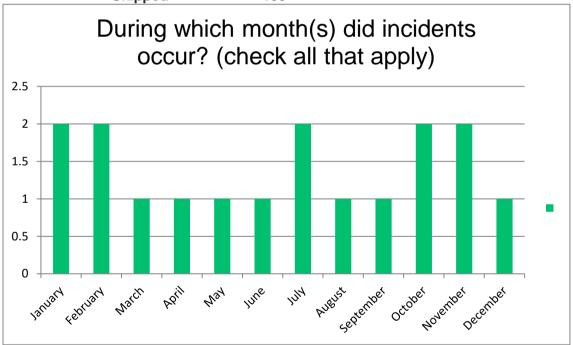
AUNE Sexual Misconduct Climate Survey **During what academic year did the incident(s) occur?**

			•
	Answer Choices	Responses	
	None of the above	0.00%	0
	Academic Year 2016-17	0.00%	0
	Academic Year 2017-18	0.00%	0
	Academic Year 2018-19	0.00%	0
	Academic Year 2019-20	40.00%	2
	Academic Year 2020-21	20.00%	1
	Academic Year 2021-22	40.00%	2
Answered		5	
Skipped		132	



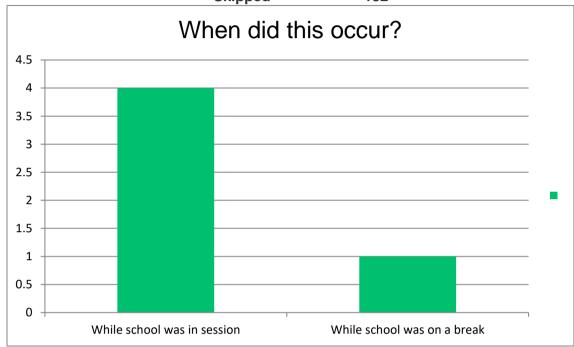
AUNE Sexual Misconduct Climate Survey **During which month(s) did incidents occur? (check all that apply)**

Answer Choices	Responses	
January	50.00%	2
February	50.00%	2
March	25.00%	1
April	25.00%	1
May	25.00%	1
June	25.00%	1
July	50.00%	2
August	25.00%	1
September	25.00%	1
October	50.00%	2
November	50.00%	2
December	25.00%	1
	Answered	4
	Skipped	133



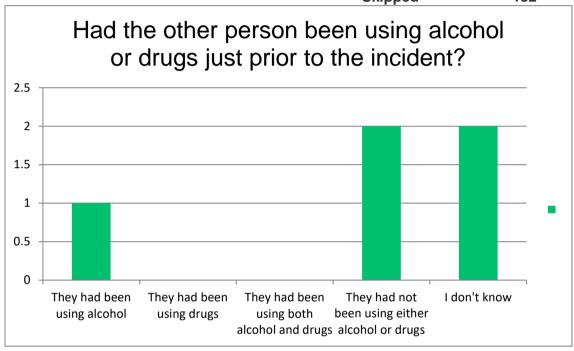
When did this occur?

Answer Choices	Responses	
While school was in session	80.00%	4
While school was on a break	20.00%	1
	Answered	5
	Skipped	132



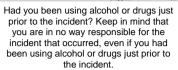
Had the other person been using alcohol or drugs just prior to the incident?

	0 , .	
Answer Choices	Responses	
They had been using alcohol	20.00%	1
They had been using drugs	0.00%	0
They had been using both alcohol and drugs	0.00%	0
They had not been using either alcohol or drugs	40.00%	2
I don't know	40.00%	2
	Answered	5
	Skipped	132



AUNE Sexual Misconduct Climate Survey
Had you been using alcohol or drugs just prior to the incident? Keep in mind that you are in no way responsible for the incident that occurred, even if you had been using alcohol or drugs just prior to the incident.

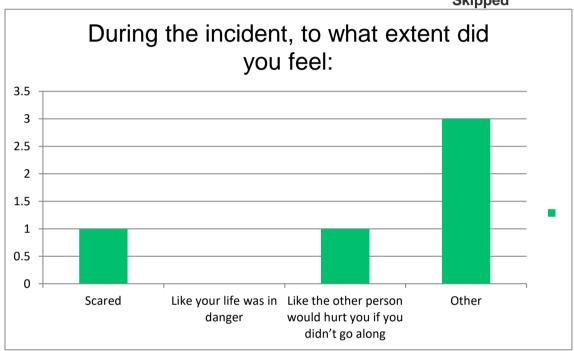
Answer Choices	Responses		
I had been using alcohol	40.00%	2	
I had been using drugs	0.00%	0	
I had been using both alcohol and drugs	0.00%	0	
I had not been using either alcohol or drugs	60.00%	3	
	Answered	5	
	Skinned	132	





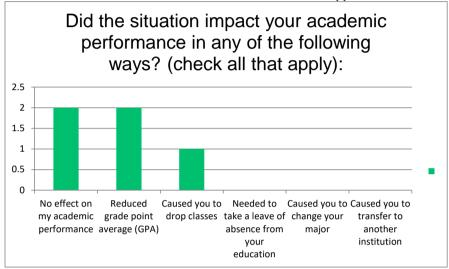
AUNE Sexual Misconduct Climate Survey **During the incident, to what extent did you feel:**

, , , , , , , , , , , , , , , , , , , ,		
Answer Choices	Responses	3
Scared	20.00%	1
Like your life was in danger	0.00%	0
Like the other person would hurt you if you didn't go along	20.00%	1
Other	60.00%	3
	Answered	5
	Skipped	132



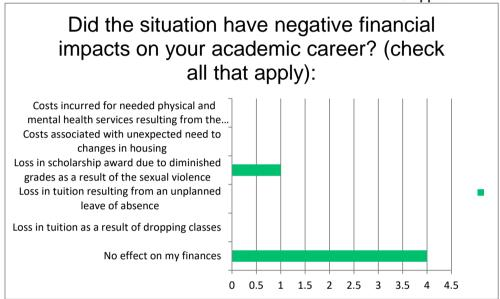
Did the situation impact your academic performance in any of the following ways? (check all that apply):

Answer Choices	Responses	
Allswei Choices	Kesponses	
No effect on my academic performance	40.00%	2
Reduced grade point average (GPA)	40.00%	2
Caused you to drop classes	20.00%	1
Needed to take a leave of absence from your education	0.00%	0
Caused you to change your major	0.00%	0
Caused you to transfer to another institution	0.00%	0
	Answered	5
	Skipped	132



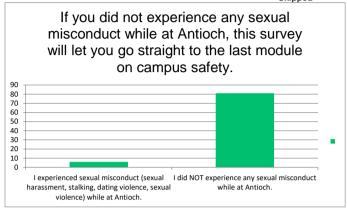
Did the situation have negative financial impacts on your academic career? (check all that apply):

Answer Choices	Responses	
No effect on my finances	80.00%	4
Loss in tuition as a result of dropping classes	0.00%	0
Loss in tuition resulting from an unplanned leave of absence	0.00%	0
Loss in scholarship award due to diminished grades as a result of the	20.00%	1
Costs associated with unexpected need to changes in housing	0.00%	0
Costs incurred for needed physical and mental health services resulti	0.00%	0
	Answered	5
	Skipped	132



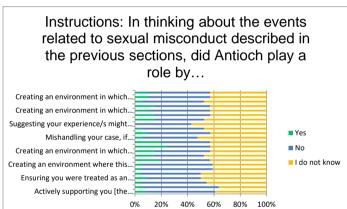
If you did not experience any sexual misconduct while at Antioch, this survey will let you go straight to the last module on campus safety.

	Skipped	50
	Answered	87
I did NOT experience any sexual misconduct while at Antioch.	93.10%	81
I experienced sexual misconduct (sexual harassment, stalking, dating	6.90%	6
Answer Choices	Response	S



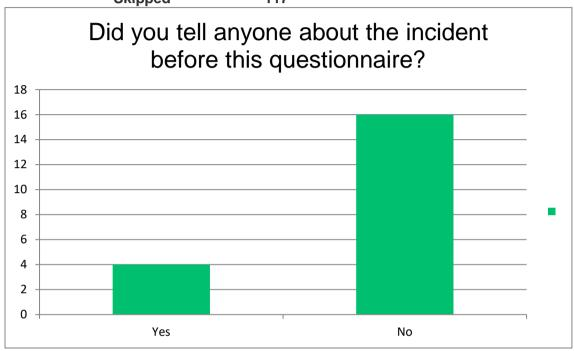
Instructions: In thinking about the events related to sexual misconduct described in the previous sections, did Antioch play a role by...

	Yes		No	,	I do not kno	w	Total
Actively supporting you [the person] with either formal or informal res	8.70%	2	52.17%	12	39.13%	9	23
Apologizing for what happened to you? Believing your report?	4.55%	1	59.09%	13	36.36%	8	22
Allowing you to have a say in how your report was handled?	4.55%	1	50.00%	11	45.45%	10	22
Ensuring you were treated as an important member of the institution?	9.09%	2	40.91%	9	50.00%	11	22
Meeting your needs for support and accommodations?	4.55%	1	45.45%	10	50.00%	11	22
Creating an environment where this type of experience was safe to d	4.55%	1	54.55%	12	40.91%	9	22
Creating an environment where this type of experience was recogniz	4.55%	1	54.55%	12	40.91%	9	22
Not doing enough to prevent this type of experience/s?	19.05%	4	38.10%	8	42.86%	9	21
Creating an environment in which this type of experience/s seemed c	14.29%	3	38.10%	8	47.62%	10	21
Creating an environment in which this experience seemed more likely	14.29%	3	42.86%	9	42.86%	9	21
Making it difficult to report the experience/s?	23.81%	5	33.33%	7	42.86%	9	21
Responding inadequately to the experience/s, if reported?	19.05%	4	38.10%	8	42.86%	9	21
Mishandling your case, if disciplinary action was requested? Covering	4.76%	1	42.86%	9	52.38%	11	21
Denying your experience/s in some way?	9.52%	2	47.62%	10	42.86%	9	21
Punishing you in some way for reporting the experience/s (e.g., loss	4.76%	1	47.62%	10	47.62%	10	21
Suggesting your experience/s might affect the reputation of the institu	0.00%	0	42.86%	9	57.14%	12	21
Creating an environment where staying at Antioch was difficult for yo	14.29%	3	38.10%	8	47.62%	10	21
Responding differently to your experience/s based on your sexual ori	14.29%	3	42.86%	9	42.86%	9	21
Creating an environment in which you felt discriminated against base	9.52%	2	47.62%	10	42.86%	9	21
Expressing a biased or negative attitude toward you and/or your expe	14.29%	3	42.86%	9	42.86%	9	21
Responding differently to your experience/s based on your race?	4.76%	1	47.62%	10	47.62%	10	21
Creating an environment in which you felt discriminated against base	9.52%	2	47.62%	10	42.86%	9	21
Expressing a biased or negative attitude toward you and/or your expe	9.52%	2	47.62%	10	42.86%	9	21
					Ansv	wered	23
					Skip	ped	114



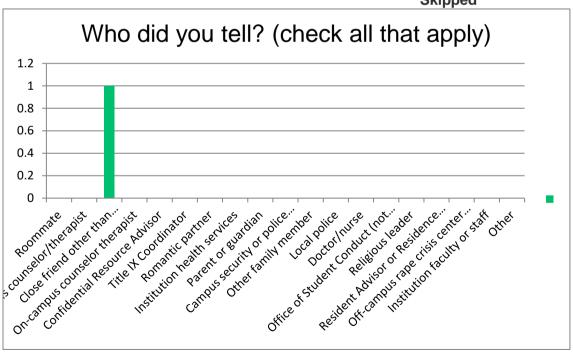
AUNE Sexual Misconduct Climate Survey Did you tell anyone about the incident before this questionnaire?

	117	
	20	
No	80.00%	16
Yes	20.00%	4
Answer Choices	Responses	



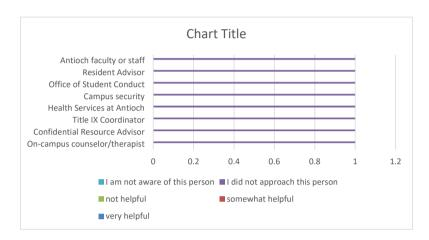
AUNE Sexual Misconduct Climate Survey Who did you tell? (check all that apply)

Answer Choices	Responses	3
Roommate	0.00%	0
Off-campus counselor/therapist	0.00%	0
Close friend other than roommate	100.00%	1
On-campus counselor therapist	0.00%	0
Confidential Resource Advisor	0.00%	0
Title IX Coordinator	0.00%	0
Romantic partner	0.00%	0
Institution health services	0.00%	0
Parent or guardian	0.00%	0
Campus security or police department	0.00%	0
Other family member	0.00%	0
Local police	0.00%	0
Doctor/nurse	0.00%	0
Office of Student Conduct (not same as Title IX Office)	0.00%	0
Religious leader	0.00%	0
Resident Advisor or Residence Life staff	0.00%	0
Off-campus rape crisis center staff	0.00%	0
Institution faculty or staff	0.00%	0
Other	0.00%	0
	Answered	1
	Skipped	136



How helpful were the following personnel in helping you deal with the incident?

	• .					
	very helpful	somewhat he r	not helpful	I did not appr	I am not awa	re of this person
On-campus counselor/therapist	0	0	0	1	0	
Confidential Resource Advisor	0	0	0	1	0	
Title IX Coordinator	0	0	0	1	0	
Health Services at Antioch	0	0	0	1	0	
Campus security	0	0	0	1	0	
Office of Student Conduct	0	0	0	1	0	
Resident Advisor	0	0	0	1	0	
Antioch faculty or staff	0	0	0	1	0	



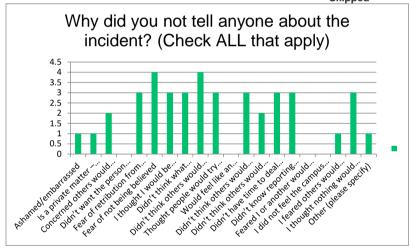
AUNE Sexual Misconduct Climate Survey
What motivated you to tell someone about the incident?
Answered
4 Skipped
133

Responses
Anoymous from is the only way I feel safe. I (and others) have experienced backlash from professors who just. don't like us very much even if no one did anything wrong. So, in what world could I feel safe reporting something when it's THEM doing something wrong? That's like jumping in a tiger cage and asking it nicely not to eat you. I told a feer adapt. It is not this friend also knew the person who made the comments. I want to make it clear that I never reported the student who made these offersive comments because I didn't feel that they were personally harassing me but rather just misogynistic/sexist in general.

I didn't

Why did you not tell anyone about the incident? (Check ALL that apply)

Answer Choices	Responses	3
Ashamed/embarrassed	16.67%	1
Is a private matter – wanted to deal with it on my own	16.67%	1
Concerned others would find out	33.33%	2
Didn't want the person who did it to get in trouble	0.00%	0
Fear of retribution from the person who did it	50.00%	3
Fear of not being believed	66.67%	4
I thought I would be blamed for what happened	50.00%	3
Didn't think what happened was serious enough to talk about	50.00%	3
Didn't think others would think it was serious	66.67%	4
Thought people would try to tell me what to do	50.00%	3
Would feel like an admission of failure	0.00%	0
Didn't think others would think it was important	50.00%	3
Didn't think others would understand	33.33%	2
Didn't have time to deal with it due to academics, work, etc.	50.00%	3
Didn't know reporting procedure on campus	50.00%	3
Feared I or another would be punished for infractions or violations (su	0.00%	0
I did not feel the campus leadership would solve my problems	0.00%	0
I feared others would harass me or react negatively toward me	16.67%	1
I thought nothing would be done	50.00%	3
Other (please specify)	16.67%	1
	Answered	6
	Skipped	131



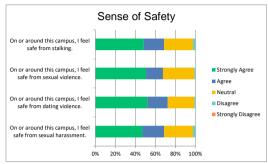
Respondent ID 13397564789

Response Date Other (please specify)

Mar 15 2022 1 could not due to context in which the incidents happened

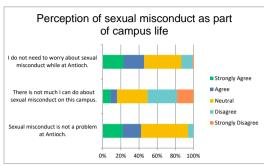
AUNE Sexual Misconduct Climate Survey Sense of Safety

	Strongly Agre	е	Agree		Neutrai		Disagree		Strongly Disag	ree	lotal
On or around this campus, I feel safe from sexual harassment.	46.99%	39	21.69%	18	28.92%	24	2.41%	2	0.00%	0	83
On or around this campus, I feel safe from dating violence.	51.81%	43	20.48%	17	26.51%	22	1.20%	1	0.00%	0	83
On or around this campus, I feel safe from sexual violence.	50.60%	42	16.87%	14	31.33%	26	1.20%	1	0.00%	0	83
On or around this campus, I feel safe from stalking.	48.19%	40	20.48%	17	28.92%	24	2.41%	2	0.00%	0	83
								Answered		83	
									Skip	ped	54



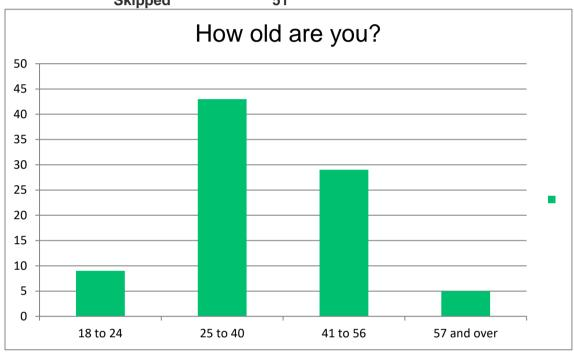
AUNE Sexual Misconduct Climate Survey Perception of sexual misconduct as part of campus life

rerception of sexual misconduct as part of campus me											
	Strongly Agree		Agree		Neutral		Disagree		Strongly Disag	gree	Total
Sexual misconduct is not a problem at Antioch.	21.69%	18	20.48%	17	51.81%	43	6.02%	5	0.00%	0	83
There is not much I can do about sexual misconduct on this campus.	8.43%	7	7.23%	6	33.73%	28	32.53%	27	18.07%	15	83
I do not need to worry about sexual misconduct while at Antioch.	22.89%	19	22.89%	19	40.96%	34	12.05%	10	1.20%	1	83
								Answered		83	
									Skin	nod	54



AUNE Sexual Misconduct Climate Survey How old are you?

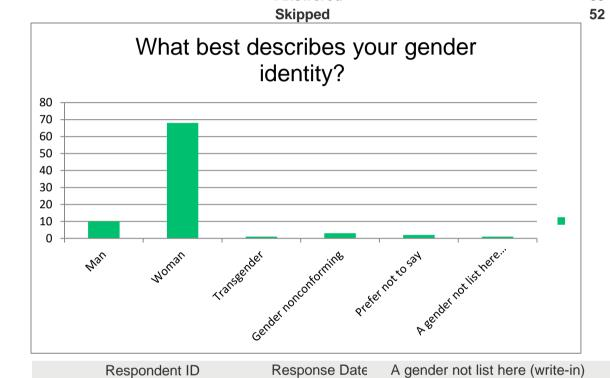
	Answer Choices	Responses			
	18 to 24	10.47%	9		
	25 to 40	50.00%	43		
	41 to 56	33.72%	29		
	57 and over	5.81%	5		
Answered					
Skipped					



AUNE Sexual Misconduct Climate Survey What best describes your gender identity?

13423060512

3 · · · · · · · · · · · · · · · · · · ·		
Answer Choices	Response	s ·
Man	11.76%	10
Woman	80.00%	68
Transgender	1.18%	1
Gender nonconforming	3.53%	3
Prefer not to say	2.35%	2
A gender not list here (write-in)	1.18%	1
	85	

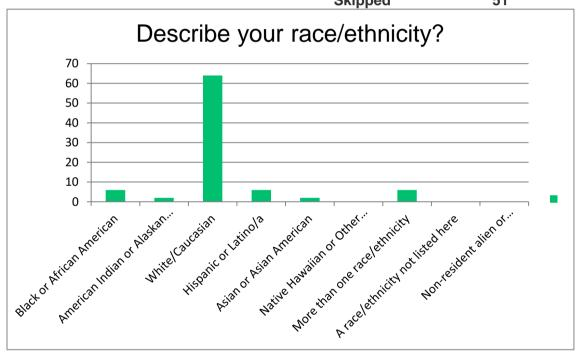


Mar 28 2022 1 woman AND nonbinary

Tags

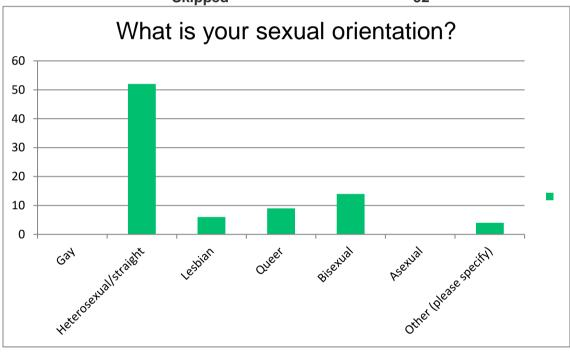
Describe your race/ethnicity?

	Skipped	51
	Answered	86
Non-resident alien or international student	0.00%	0
A race/ethnicity not listed here	0.00%	0
More than one race/ethnicity	6.98%	6
Native Hawaiian or Other Pacific Islander	0.00%	0
Asian or Asian American	2.33%	2
Hispanic or Latino/a	6.98%	6
White/Caucasian	74.42%	64
American Indian or Alaskan native	2.33%	2
Black or African American	6.98%	6
Answer Choices	Responses	
Anawar Chainea	Deenenee	



What is your sexual orientation?

Answer Choices	Respons	ses
Gay	0.00%	0
Heterosexual/straight	61.18%	52
Lesbian	7.06%	6
Queer	10.59%	9
Bisexual	16.47%	14
Asexual	0.00%	0
Other (please specify)	4.71%	4
	85	
	Skipped	52



Other (please specify)

pansexual

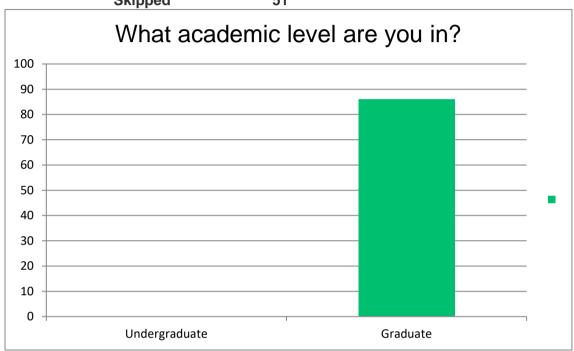
I don't know

Pansexual

mostly heterosexual, non-active bisexual

What academic level are you in?

Skipped					
Answered					
Graduate	100.00%	86			
Undergraduate	0.00%	0			
Answer Choices	Responses				



Which of the following best describes your living situation?

which of the following best describes your living situation.		
Answer Choices	Responses	
Renting a house/apartment	49.43%	43
Renting a room	4.60%	4
Living at my own house	39.08%	34
At home with parent(s) or guardian(s)	5.75%	5
Housing insecure	0.00%	0
Other	1.15%	1
	Answered	87
	Skipped	50

